Situation Report #384



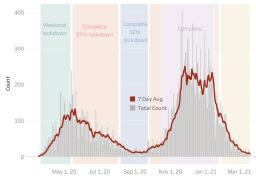
Navajo Nation Dikos Ntsaaígíí-19 (COVID-19)

Last Updated: March 20, 2021

Navajo Nation Residents

Total Confirmed Cases ¹			Total Recovered			Total Confirmed Deaths		
29,998 New Cases from Last Update: 5			16,326			1,233 New Death(s) Reported: 4		
Total Tests Completed ²			Total Positive Tests ³			Total Negative Tests		
250,930			38,281			201,786		
Service Area Confirmed Cases								
Bordertown 8,324	Chinle 5,514	Crownpoint 2,869	Fort Defiance 3,574	Gallup 4,742	Kayenta 2,649	Shiprock 5,026	Tuba City 3,642	Winslow 1,964

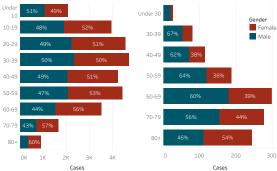
Daily Confirmed Cases on Navajo Nation in All





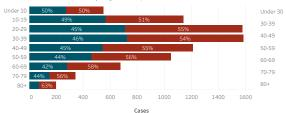
*Click on service area to display more information. Click outside service area to display Navajo Nation information. Ramah is included with Gallup service area and Alamo, Tohajiilee are included with Crownpoint service area.

COVID-19 by Age Groups

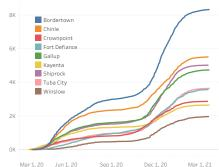


COVID-19 Deaths by Age Groups

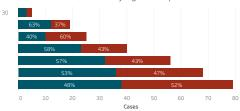
Bordertown COVID-19 by Age Groups







Bordertown COVID- 19 Deaths by Ages Groups



Some Cases are due to delayed reporting
 Multiple tests performed on same individuals have been de-duplicated.
 Includes bordertown

Data is updated Monday - Friday

Data is reported by the Navajo Epidemiology Center at different times throughout the we Please note the last updated date.

Date is based on notification by states.

accuracy and reliability of the data, however, the data is provided "as is" without warranty of any kind. NDOH/NEC disclaims any responsibility as to the quality, accuracy, reliability, timeliness, usefulness or completeness of data or information as provided. Data should not be used as advice or be a substitute for specific advice from a professional. Please be aware that the data may contain errors in collection, analysis and representation and ma not meet the needs or expectations of users. Errors may not always be co Made by: Tex Etsitty..