

Situation Report #385

Navajo Nation Dikos Ntsaaígíí-19 (COVID-19)

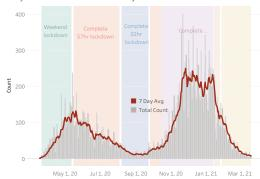


Last Updated: March 21, 2021

Navajo Nation Residents

Total Confirmed Cases ¹			Total Recovered			Total Confirmed Deaths		
30,007 New Cases from Last Update: 9			16,326			1,233 New Death(s) Reported: 0		
Total	Tests Compl	eted²	Total Positive Tests³			Total Negative Tests		
250,930			38,281			201,786		
Service Area Confirmed Cases								
Bordertown 8,326	Chinle 5,515	Crownpoint 2,869	Fort Defiance 3,576	Gallup 4,745	Kayenta 2,649	Shiprock 5,028	Tuba City 3,642	Winslow 1,965

Daily Confirmed Cases on Navajo Nation in All



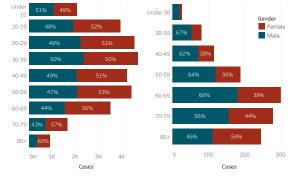
Navajo Nation Service Area Rates per 10,000 population



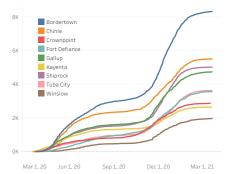
**Map reflects estimates on the total number of cases by population area since March 2020, NOT the number of cases in the past 7 or 14 days as presented in Gating Criteria. This map does not reflect current risk levels.

*Click on service area to display more information. Click outside service area to display Navajo Nation information. Ramah is included with Gallup service area and Alamo, Tohajiilee are included with Crownpoint

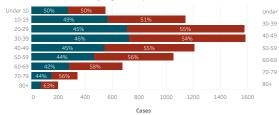
COVID-19 by Age Groups COVID-19 Deaths by Age Groups



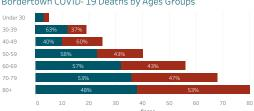
Total Count of Cases since March



Bordertown COVID-19 by Age Groups



Bordertown COVID- 19 Deaths by Ages Groups



- Some Cases are due to delayed reporting
 Multiple tests performed on same individuals have been de-duplicated.
 Includes bordertown

Data is updated Monday - Friday