

Situation Report #391

Navajo Nation Dikos Ntsaaígíí-19 (COVID-19)



Last Updated: March 27, 2021

Navajo Nation Residents

Total Confirmed Cases ¹			Total Recovered			Total Confirmed Deaths					
30,052 New Cases from Last Update: 12			16,342			1,246 New Death(s) Reported: 1					
Total Tests Completed ²			Total Positive Tests ³			Total Negative Tests					
253,123			38,359			203,768					
Service Area Confirmed Cases											
Bordertown	Chinle	Crownpoint	Fort Defiance	Gallup	Kayenta	Shiprock	Tuba City	Winslow			

Bordertown	Chinle	Crownpoint	Fort Defiance	Gallup	Kayenta	Shiprock	Tuba City	Winslow
8,352	5,522	2,869	3,585	4,753	2,656	5,038	3,645	1,966

Daily Confirmed Cases on Navajo Nation in All 400 200 100



Navajo Nation Service Area Rates per 10,000 population

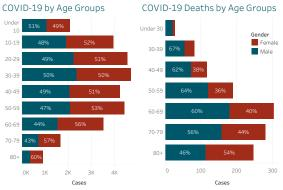


**Map reflects estimates on the total number of cases by population area since March 2020, NOT the number of cases in the past 7 or 14 days as presented in Gating Criteria. This map does not reflect current risk levels.

*Click on service area to display more information. Click outside service area to display Navajo Nation information. Ramah is included with Gallup service area and Alamo, Tohajiilee are included with Crownpoint

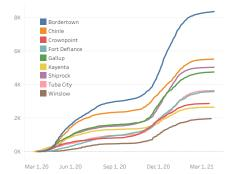
COVID-19 by Age Groups

Jul 1, 20

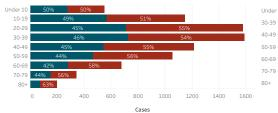


Sep 1, 20 Nov 1, 20 Jan 1, 21 Mar 1, 21

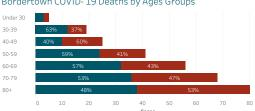
Total Count of Cases since March



Bordertown COVID-19 by Age Groups



Bordertown COVID- 19 Deaths by Ages Groups



- Some Cases are due to delayed reporting
 Multiple tests performed on same individuals have been de-duplicated.
 Includes bordertown

Data is updated Monday - Friday