Situation Report #392

Navajo Nation Dikos Ntsaaígíí-19 (COVID-19)



1,968

3,646

	Last Updated: March 28, 2021 Navajo Nation Residents	
Total Confirmed Cases ¹	Total Recovered	Total Confirmed Deaths
30,059 New Cases from Last Update: 7	16,348	1,246 New Death(s) Reported: 0

3,585

lew Death(s) Reported: 0 Total Tests Completed² Total Positive Tests³ Total Negative Tests 204,036 38,374 253,357 Service Area Confirmed Cases Gallup Kayenta Bordertown Chinle Crownpoint Fort Defiance Shiprock Tuba City Winslow

4,753

Gender

Female

300

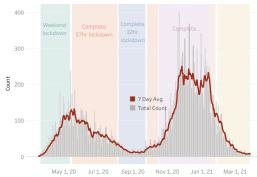
Male

2,656

Daily Confirmed Cases on Navajo Nation in All

5,522

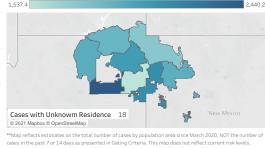
8,355



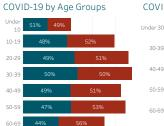
2,870

Navajo Nation Service Area Rates per 10,000 population

5,041



*Click on service area to display more information. Click outside service area to display Navajo Nation information. Ramah is included with Gallup service area and Alamo, Tohajiilee are included with Crownpo service area.



70-79

80-

ОK 1K



30-3

50-59

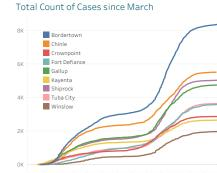
80-

46%

100

200

Cases

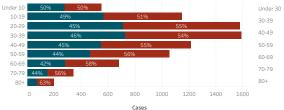


Mar 1, 20 Jun 1, 20 Sep 1, 20 Dec 1, 20 Mar 1, 21

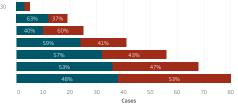
Cases Bordertown COVID-19 by Age Groups

ЗK 2К

4K



Bordertown COVID- 19 Deaths by Ages Groups



Some Cases are due to delayed reporting
Multiple tests performed on same individuals have been de-duplicated.

Data is updated Monday - Friday

Data is reported by the Navajo Epide Please note the last updated date.

Date is based on notification by states

accuracy and reliability of the data, however, the data is provided "as is" without warranty of any kind. NDOH/NEC disclaims any responsibility as to the quality, accuracy, reliability, timeliness, usefulness or completeness or data or information as provided. Data should not be used as advice or be a substitute for specific advice from a professional. Please be aware that the data may contain errors in collection, analysis and representation and me not meet the needs or expectatio Made by: Tex Etsitty ..