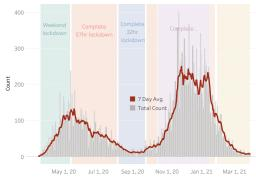
Situation Report #393 Navajo Nation Dikos Ntsaaígíí-19 (COVID-19)



		Last Updated: March 29, 2021							
	Navajo Nation Residents								
	Total Confirmed Cases ¹	Total Recovered	Total Confirmed Deaths						
	30,064 New Cases from Last Update: 5	16,359	1,246 New Death(s) Reported: 0						
	Total Tests Completed ²	Total Positive Tests ³	Total Negative Tests						
	253,615	38,379	204,313						

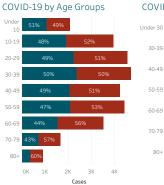
Comite Avec Confirmed Course											
	Service Area Confirmed Cases										
Bordertown	Chinle	Crownpoint	Fort Defiance	Gallup	Kayenta	Shiprock	Tuba City	Winslow			
8,355	5,522	2,870	3,585	4,754	2,656	5,042	3,648	1,969			

Daily Confirmed Cases on Navajo Nation in All



Navajo Nation Service Area Rates per 10,000 population 1,537.4 2,441.4 Cases with Unknowm Residence 18 * © 2021 Mapbox © OpenStreetMap **Map reflects estimates on the total number of cases by population area since March 2020, NOT the number of cases in the past 7 or 14 days as presented in Gating Criteria. This map does not reflect current risk levels.

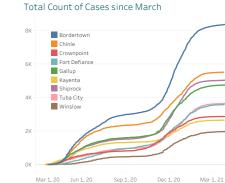
*Click on service area to display more information. Click outside service area to display Navajo Nation information. Ramah is included with Gallup service area and Alamo, Tohajiilee are included with Crownpoint service area.



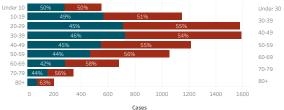
100

200

Cases



Bordertown COVID-19 by Age Groups



30-3

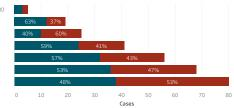
40-

50-59

70-7

80-

Bordertown COVID- 19 Deaths by Ages Groups



Some Cases are due to delayed reporting
Multiple tests performed on same individuals have been de-duplicated.
Includes bordertown

Data is updated Monday - Friday

Data is reported by the Navajo Epidemiology Center at different times throughout the we Please note the last updated date.

Date is based on notification by states.

This data is provided by the Navajo Department of He accuracy and reliability of the data, however, the data is provided "as is" without warranty of any kind. NDOH/NEC disclaims any responsibility as to the quality, accuracy, reliability, timeliness, usefulness or completeness of data or information as provided. Data should not be used as advice or be a substitute for specific advice from a professional. Please be aware that the data may contain errors in collection, analysis and representation and may not meet the needs or expectations of users. Errors may not always be co Made by: Tex Etsitty ..

COVID-19 Deaths by Age Groups

Gender

Female

300

Male