

Situation Report #394

Navajo Nation Dikos Ntsaaígíí-19 (COVID-19)

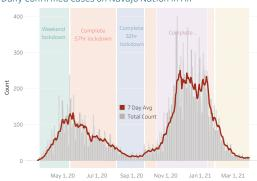


Last Updated: March 30, 2021

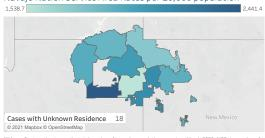
Navajo Nation Residents

Total Confirmed Cases ¹		Total Recovered			Total Confirmed Deaths		
30,079 New Cases from Last Update: 12		16,396			1,247 New Death(s) Reported: 1		
Total Tests Cor	Total Positive Tests ³			Total Negative Tests			
253,994		38,397			204,603		
Service Area Confirmed Cases							
Bordertown Chinle 8.357 5.522	Crownpoint 2.871	Fort Defiance 3,588	Gallup 4.754	Kayenta 2.657	Shiprock 5.045	Tuba City 3,655	Winslow 1.969

Daily Confirmed Cases on Navajo Nation in All



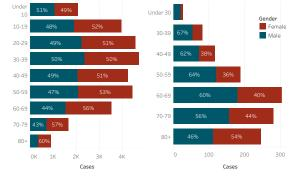
Navajo Nation Service Area Rates per 10,000 population



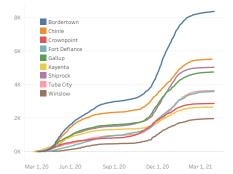
**Map reflects estimates on the total number of cases by population area since March 2020, NOT the number of cases in the past 7 or 14 days as presented in Gating Criteria. This map does not reflect current risk levels.

*Click on service area to display more information. Click outside service area to display Navajo Nation information. Ramah is included with Gallup service area and Alamo, Tohajiilee are included with Crownpoint


COVID-19 by Age Groups COVID-19 Deaths by Age Groups



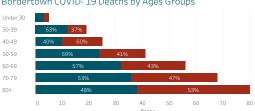
Total Count of Cases since March



Bordertown COVID-19 by Age Groups



Bordertown COVID- 19 Deaths by Ages Groups



- Some Cases are due to delayed reporting
 Multiple tests performed on same individuals have been de-duplicated.
 Includes bordertown

Data is updated Monday - Friday