

Situation Report #396

Navajo Nation Dikos Ntsaaígíí-19 (COVID-19)

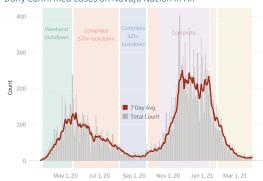


Last Updated: April 1, 2021

Navajo Nation Residents

Total Confirmed Cases ¹	Total Recovered	Total Confirmed Deaths
30,108 New Cases from Last Update: 5	16,398	1,252 New Death(s) Reported: 5
Total Tests Completed ²	Total Positive Tests ³	Total Negative Tests
254,846	38,420	205,311
Service Area Confirmed Cases		
Bordertown Chinle Crownpoint	Fort Defiance Gallup Kayenta	Shiprock Tuba City Winslow
8,369 5,523 2,873	3,593 4,759 2,662	5,051 3,658 1,971

Daily Confirmed Cases on Navajo Nation in All



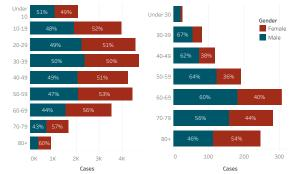
Navajo Nation Service Area Rates per 10,000 population



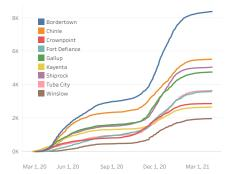
**Map reflects estimates on the total number of cases by population area since March 2020, NOT the number of cases in the past 7 or 14 days as presented in Gating Criteria. This map does not reflect current risk levels.

*Click on service area to display more information. Click outside service area to display Navajo Nation information. Ramah is included with Gallup service area and Alamo, Tohajiilee are included with Crownpoint

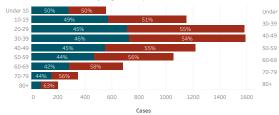
COVID-19 by Age Groups COVID-19 Deaths by Age Groups



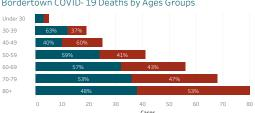
Total Count of Cases since March



Bordertown COVID-19 by Age Groups



Bordertown COVID- 19 Deaths by Ages Groups



- Some Cases are due to delayed reporting
 Multiple tests performed on same individuals have been de-duplicated.
 Includes bordertown

Data is updated Monday - Friday