

## Situation Report #397

## Navajo Nation Dikos Ntsaaígíí-19 (COVID-19)



Last Updated: April 2, 2021

## Navajo Nation Residents

Total Confirmed Cases <sup>1</sup>			Total Recovered			Total Confirmed Deaths					
30,132 New Cases from Last Update: 17			16,421			1,253 New Death(s) Reported: 1					
Total Tests Completed <sup>2</sup>			Total Positive Tests <sup>3</sup>			Total Negative Tests					
255,185			38,443			205,660					
Service Area Confirmed Cases											
Bordertown	Chinle	Crownpoint	Fort Defiance	Gallup	Kayenta	Shiprock	Tuba City	Winslow			

Bordertown	Chinle	Crownpoint	Fort Defiance	Gallup	Kayenta	Shiprock	Tuba City	Winslow
8,371	5,527	2,873	3,594	4,766	2,665	5,059	3,659	1,971

# Daily Confirmed Cases on Navajo Nation in All 400 200 ■ 7 Day Avg Total Count 100



\*\*Map reflects estimates on the total number of cases by population area since March 2020, NOT the number of cases in the past 7 or 14 days as presented in Gating Criteria. This map does not reflect current risk levels.

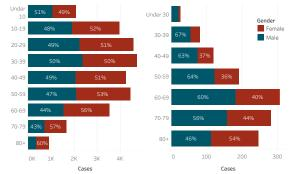
18

Cases with Unknown Residence

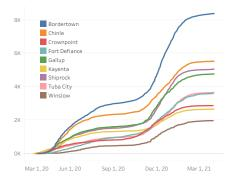
\*Click on service area to display more information. Click outside service area to display Navajo Nation information. Ramah is included with Gallup service area and Alamo, Tohajiilee are included with Crownpoint

## Jul 1, 20 Sep 1, 20 Nov 1, 20 Jan 1, 21 Mar 1, 21 COVID-19 by Age Groups

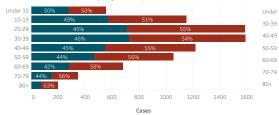




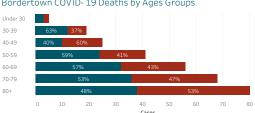
#### Total Count of Cases since March







### Bordertown COVID- 19 Deaths by Ages Groups



- Some Cases are due to delayed reporting
   Multiple tests performed on same individuals have been de-duplicated.
   Includes bordertown

Data is updated Monday - Friday