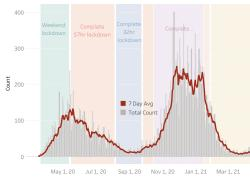
Situation Report #406 Navajo Nation Dikos Ntsaaígíí-19 (COVID-19)

Last Updated: April 11, 2021

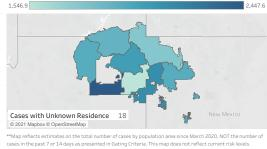


| Navajo Nation Residents | | | | | | | | |
|--|-------|------------|-----------------------------------|--------|---------|-----------------------------------|-----------|---------|
| Total Confirmed $Cases^1$ | | | Total Recovered | | | Total Confirmed Deaths | | |
| 30,265 New Cases from Last Update: 10 | | | 16,430 | | | 1,262 New Death(s) Reported: 0 | | |
| Total Tests Completed ² | | | Total Positive Tests ³ | | | Total Negative Tests | | |
| 257,845 | | | 38,579 | | | 207,887 | | |
| Service Area Confirmed Cases | | | | | | | | |
| Bordertown Ch | ninle | Crownpoint | Fort Defiance | Gallup | Kayenta | Shiprock | Tuba City | Winslow |
| 8,395 5, | 536 | 2,916 | 3,607 | 4,769 | 2,684 | 5,086 | 3,675 | 1,974 |

Daily Confirmed Cases on Navajo Nation in All

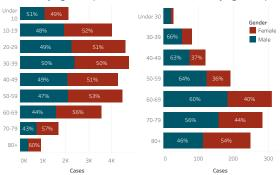


Navajo Nation Service Area Rates per 10,000 population

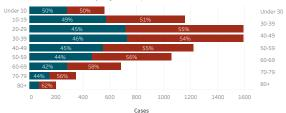


*Click on service area to display more information. Click outside service area to display Navajo Nation information. Ramah is included with Gallup service area and Alamo, Tohajiilee are included with Crownpoint service area.

COVID-19 by Age Groups



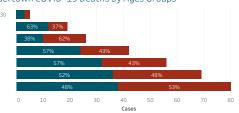
Bordertown COVID-19 by Age Groups





Mar 1, 20 Jun 1, 20 Sep 1, 20 Dec 1, 20 Mar 1, 21

Bordertown COVID- 19 Deaths by Ages Groups



Some Cases are due to delayed reporting
Multiple tests performed on same individuals have been de-duplicated.
Includes bordertown

Data is updated Monday - Friday

Data reflects cases reported of the previous

Data is reported by the Navajo Epidemiology Center at different times throughout the wee Please note the last updated date.

Cases - Meets confirmatory laboratory evidence

Date is based on notification by states.

This data is provided by the Navajo Department of Health (NDOH) and Navajo Epidemiology Center (NEC) for unbit: Information purposes only. Data is collected from various sources and NEC makes every attempt to ensure accuracy and reliability of the data, however, the data is provided "as is" without warranty of any kind. NDOH/NEC disclaims any responsibility as to the quality, accuracy, reliability, timeliness, usefulness, or completeness of data or information as provided. Data should not be used as advice or be a substitute for specific advice from a professional. Please be aware that the data may contain errors in collection, analysis and representation and may not meet the needs or expectations of users. Errors may not always be corrected and any use of data is at the risk of the user. Made by: Tex Estity.

COVID-19 Deaths by Age Groups

Total Count of Cases since March