

Situation Report #407

Navajo Nation Dikos Ntsaaígíí-19 (COVID-19)



Last Updated: April 12, 2021

Navajo Nation Residents

Total	Confirmed Ca	ases ¹	Total Recovered			Total Confirmed Deaths				
30,267 New Cases from Last Update: 2			16,430			1,262 New Death(s) Reported: 0				
Total Tests Completed ²			Total Positive Tests ³			Total Negative Tests				
258,421			38,602			208,543				
Service Area Confirmed Cases										
Bordertown	Chinle	Crownpoint	Fort Defiance	Gallup	Kayenta	Shiprock	Tuba City	Winslow		

Bordertown	Chinle	Crownpoint	Fort Defiance	Gallup	Kayenta	Shiprock	Tuba City	Winslow
8,396	5,536	2,916	3,607	4,769	2,685	5,087	3,675	1,974

Mar 1, 21

Daily Confirmed Cases on Navajo Nation in All 400 200 ■ 7 Day Avg Total Count 100

Sep 1, 20



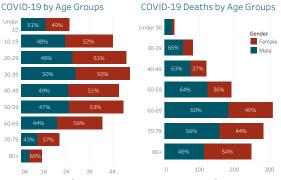


**Map reflects estimates on the total number of cases by population area since March 2020, NOT the number of cases in the past 7 or 14 days as presented in Gating Criteria. This map does not reflect current risk levels.

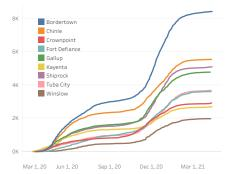
*Click on service area to display more information. Click outside service area to display Navajo Nation information. Ramah is included with Gallup service area and Alamo, Tohajiilee are included with Crownpoint

COVID-19 by Age Groups

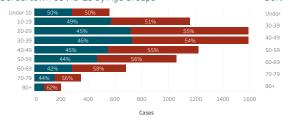
Mar 1, 20



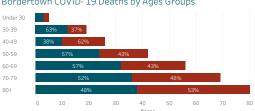
Total Count of Cases since March



Bordertown COVID-19 by Age Groups



Bordertown COVID- 19 Deaths by Ages Groups



- Some Cases are due to delayed reporting
 Multiple tests performed on same individuals have been de-duplicated.
 Includes bordertown

Data is updated Monday - Friday