

Situation Report #412

Navajo Nation Dikos Ntsaaígíí-19 (COVID-19)

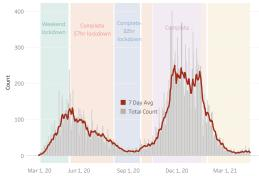


Last Updated: April 17, 2021

Navajo Nation Residents

Total Confirmed Cases ¹			Total Recovered			Total Confirmed Deaths		
30,357 New Cases from Last Update: 2			16,477			1,262 New Death(s) Reported: 0		
Total	Tests Comple	eted ²	Total Positive Tests ³			Total Negative Tests		
260,477			38,680			210,328		
Service Area Confirmed Cases								
Bordertown 8,429	Chinle 5,550	Crownpoint 2,926	Fort Defiance 3,612	Gallup 4,813	Kayenta 2,692	Shiprock 5,093	Tuba City 3,678	Winslow 1,974

Daily Confirmed Cases on Navajo Nation in All



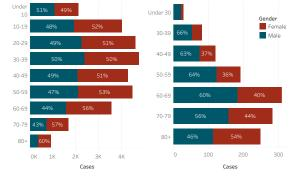
Navajo Nation Service Area Rates per 10,000 population



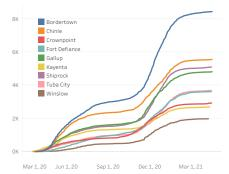
**Map reflects estimates on the total number of cases by population area since March 2020, NOT the number of cases in the past 7 or 14 days as presented in Gating Criteria. This map does not reflect current risk levels.

*Click on service area to display more information. Click outside service area to display Navajo Nation information. Ramah is included with Gallup service area and Alamo, Tohajiilee are included with Crownpoint

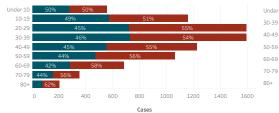
COVID-19 by Age Groups COVID-19 Deaths by Age Groups



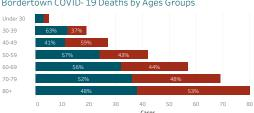
Total Count of Cases since March



Bordertown COVID-19 by Age Groups



Bordertown COVID- 19 Deaths by Ages Groups



- Some Cases are due to delayed reporting
 Multiple tests performed on same individuals have been de-duplicated.
 Includes bordertown

Data is updated Monday - Friday

30-39

40-49