

Situation Report #414

Navajo Nation Dikos Ntsaaígíí-19 (COVID-19)



Last Updated: April 19, 2021

Navajo Nation Residents

Tota	l Confirmed Ca	ases¹	To	tal Recovere	ed	Total Confirmed Deaths					
New Cases	30,371 from Last Update:	4		16,477		1,262 New Death(s) Reported: 0					
Total Tests Completed ²			Total Positive Tests ³			Total Negative Tests					
261,119			38,703			211,013					
Service Area Confirmed Cases											
Bordertown	Chinle	Crownpoint	Fort Defiance	Gallup	Kayenta	Shiprock	Tuba City	Winslow			

Bordertown	Chinle	Crownpoint	Fort Defiance	Gallup	Kayenta	Shiprock	Tuba City	Winslow
8,435	5,554	2,932	3,612	4,814	2,693	5,093	3,680	1,974

Daily Confirmed Cases on Navajo Nation in All 400 200 ■ 7 Day Avg Total Count 100

Sep 1, 20



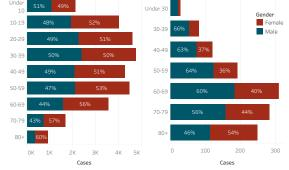
**Map reflects estimates on the total number of cases by population area since March 2020, NOT the number of cases in the past 7 or 14 days as presented in Gating Criteria. This map does not reflect current risk levels.

Cases with Unknown Residence 19

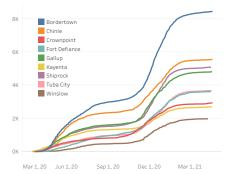
*Click on service area to display more information. Click outside service area to display Navajo Nation information. Ramah is included with Gallup service area and Alamo, Tohajiilee are included with Crownpoint

COVID-19 by Age Groups COVID-19 Deaths by Age Groups

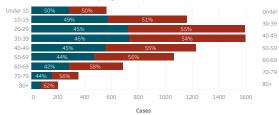
Mar 1, 20



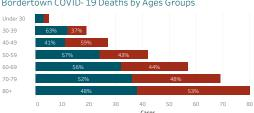
Total Count of Cases since March



Bordertown COVID-19 by Age Groups



Bordertown COVID- 19 Deaths by Ages Groups



- Some Cases are due to delayed reporting
 Multiple tests performed on same individuals have been de-duplicated.
 Includes bordertown

Data is updated Monday - Friday