Situation Report #418

Navajo Nation Dikos Ntsaaígíí-19 (COVID-19)



1,975

3,688

HEALTH	Last Updated: April 23, 2021 Navajo Nation Residents	
Total Confirmed Cases ¹	Total Recovered	Total Confirmed Deaths
30,435 New Cases from Last Update: 31	16,524	1,263 New Death(s) Reported: 0

3,622

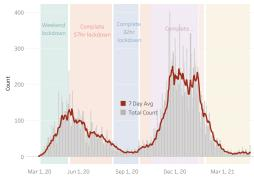
Death(s) Reported: 0 Total Tests Completed² Total Positive Tests³ Total Negative Tests 212,150 262,574 38,811 Service Area Confirmed Cases Gallup Kayenta Bordertown Chinle Crownpoint Fort Defiance Shiprock Tuba City Winslow

2,697

4,823

Daily Confirmed Cases on Navajo Nation in All

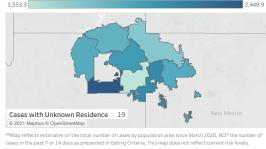
5,573



2,934

Navajo Nation Service Area Rates per 10,000 population

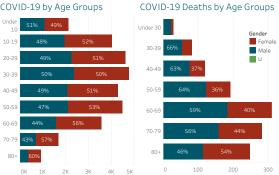
5,104



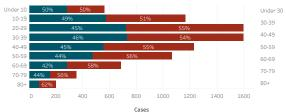
*Click on service area to display more information. Click outside service area to display Navajo Nation information. Ramah is included with Gallup service area and Alamo, Tohajiilee are included with Crownpo service area.

COVID-19 by Age Groups

8,451



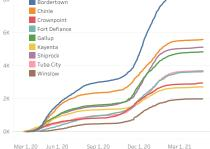
Cases Bordertown COVID-19 by Age Groups



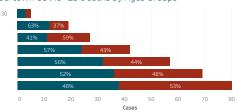
Cases



Total Count of Cases since March



Bordertown COVID- 19 Deaths by Ages Groups



Some Cases are due to delayed reporting
Multiple tests performed on same individuals have been de-duplicated.

Data is updated Monday - Friday

Data is reported by the Navajo Epide Please note the last updated date.

Date is based on notification by states

accuracy and reliability of the data, however, the data is provided "as is" without warranty of any kind. NDOH/NEC disclaims any responsibility as to the quality, accuracy, reliability, timeliness, usefulness or completeness or data or information as provided. Data should not be used as advice or be a substitute for specific advice from a professional. Please be aware that the data may contain errors in collection, analysis and representation and me not meet the needs or expectatio Made by: Tex Etsitty ..