Situation Report #422 Navajo Nation Dikos Ntsaaígíí-19 (COVID-19)

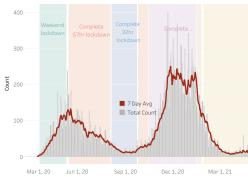
Last Updated: April 27, 2021



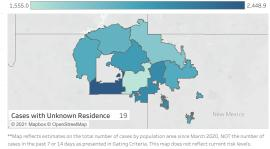
	Navajo Nation Residents	
Total Confirmed Cases ¹	Total Recovered	Total Confirmed Deaths
30,470 New Cases: 0	16,565	1,273 New Death(s) Reported: 0
Total Tests Completed ²	Total Positive Tests ³	Total Negative Tests
264,041	38,868	213,552
	Service Area Confirmed Cases	

Bordertown Chinle Crownpoint Fort Defiance Gallup Kayenta Shiprock Tuba City Winslow 8,463 5,580 2,935 3,626 4,827 2,702 5,110 3,696 1,975

Daily Confirmed Cases on Navajo Nation in All



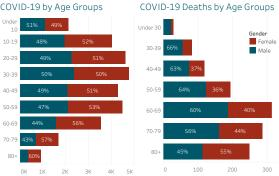
Navajo Nation Service Area Rates per 10,000 population



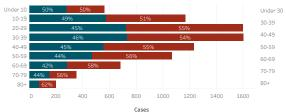
*Click on service area to display more information. Click outside service area to display Navajo Nation information. Ramah is included with Gallup service area and Alamo, Tohajiilee are included with Crownpoint service area.

Total Count of Cases since March

COVID-19 by Age Groups

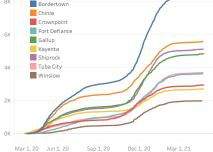


Cases Bordertown COVID-19 by Age Groups

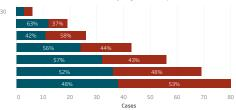


Cases

Bordertown







Some Cases are due to delayed reporting
Multiple tests performed on same individuals have been de-duplicated.
Includes bordertown

Data is updated Monday - Friday

Data is reported by the Navajo Epidemiology Center at different times throughout the we Please note the last updated date.

Date is based on notification by states.

This data is provided by the Navajo Department of He accuracy and reliability of the data, however, the data is provided "as is" without warranty of any kind. NDOH/NEC disclaims any responsibility as to the quality, accuracy, reliability, timeliness, usefulness or completeness of data or information as provided. Data should not be used as advice or be a substitute for specific advice from a professional. Please be aware that the data may contain errors in collection, analysis and representation and ma not meet the needs or expectations of users. Errors may not always be co Made by: Tex Etsitty ..