

### Situation Report #424

# Navajo Nation Dikos Ntsaaígíí-19 (COVID-19)

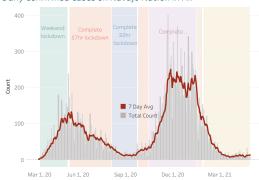


Last Updated: April 29, 2021

### Navajo Nation Residents

Total Confirmed Cases <sup>1</sup>	Total Recovered	Total Confirmed Deaths
30,491 New Cases from Last Update: 6	16,570	1,276 New Death(s) Reported: 3
Total Tests Completed <sup>2</sup>	Total Positive Tests <sup>3</sup>	Total Negative Tests
265,029	38,907	214,444
Service Area Confirmed Cases		
Bordertown Chinle Crownpoint 8,470 5,580 2,936	Fort Defiance Gallup Kayenta 3,627 4,835 2,709	Shiprock Tuba City Winslow <b>5,114 3,696 1,975</b>

### Daily Confirmed Cases on Navajo Nation in All



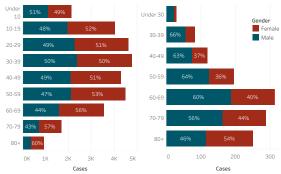
## Navajo Nation Service Area Rates per 10,000 population



\*\*Map reflects estimates on the total number of cases by population area since March 2020, NOT the number of cases in the past 7 or 14 days as presented in Gating Criteria. This map does not reflect current risk levels.

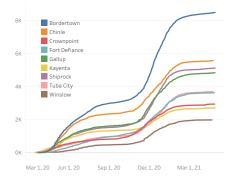
\*Click on service area to display more information. Click outside service area to display Navajo Nation information. Ramah is included with Gallup service area and Alamo, Tohajiilee are included with Crownpoint

### COVID-19 by Age Groups

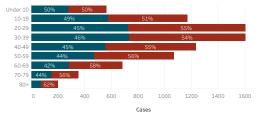


COVID-19 Deaths by Age Groups

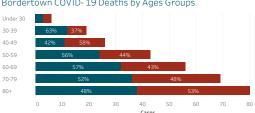
#### Total Count of Cases since March



### Bordertown COVID-19 by Age Groups



### Bordertown COVID- 19 Deaths by Ages Groups



- Some Cases are due to delayed reporting
   Multiple tests performed on same individuals have been de-duplicated.
   Includes bordertown

Data is updated Monday - Friday

30-39

40-49

50-59 60-69 70-79