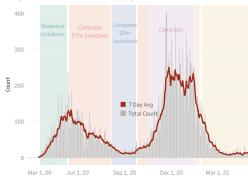
Situation Report #429 Navajo Nation Dikos Ntsaaígíí-19 (COVID-19)

Last Updated: May 4, 2021

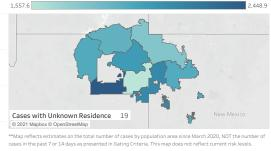


Navajo Nation Residents	
Total Confirmed Cases <sup>1</sup> Total Recovered Total Confir	rmed Deaths
30,543     16,606     1,2       New Cases from Last Update:     12     New Death(s) Re	282 aported: 1
Total Tests Completed <sup>2</sup> Total Positive Tests <sup>3</sup> Total Negative Tests <sup>3</sup>	ative Tests
266,423 38,967 215	5,724
Service Area Confirmed Cases	
	City Winslow 713 1,975

Daily Confirmed Cases on Navajo Nation in All

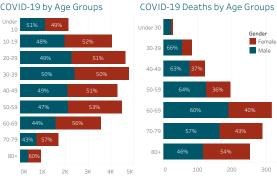


Navajo Nation Service Area Rates per 10,000 population

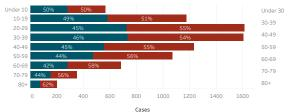


\*Click on service area to display more information. Click outside service area to display Navajo Nation information. Ramah is included with Gallup service area and Alamo, Tohajiilee are included with Crownpoint service area.

COVID-19 by Age Groups



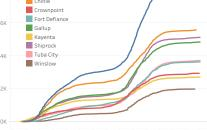
## Cases Bordertown COVID-19 by Age Groups



Cases

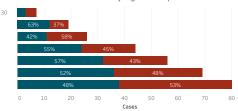


Total Count of Cases since March



Mar 1, 20 Jun 1, 20 Sep 1, 20 Dec 1, 20 Mar 1, 21

## Bordertown COVID- 19 Deaths by Ages Groups



Some Cases are due to delayed reporting
Multiple tests performed on same individuals have been de-duplicated.
Includes bordertown

Data is updated Monday - Friday

Data is reported by the Navajo Epidemiology Center at different times throughout the weel Please note the last updated date.

Date is based on notification by states.

accuracy and reliability of the data, however, the data is provided "as is" without warranty of any kind. NDOH/NEC disclaims any responsibility as to the quality, accuracy, reliability, timeliness, usefulness or completeness of data or information as provided. Data should not be used as advice or be a substitute for specific advice from a professional. Please be aware that the data may contain errors in collection, analysis and representation and ma not meet the needs or expectations of users. Errors may not always be cor Made by: Tex Etsitty ..