

Situation Report #430

Navajo Nation Dikos Ntsaaígíí-19 (COVID-19)

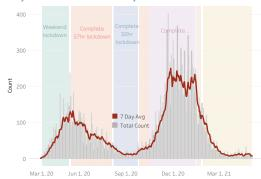


Last Updated: May 5, 2021

Navajo Nation Residents

| Total Confirmed Cases ¹ | Total Recovered 4 | Total Confirmed Deaths |
|---------------------------------------|-----------------------------------|--------------------------------|
| 30,550 New Cases from Last Update: 7 | 29,201 | 1,282 New Death(s) Reported: 0 |
| Total Tests Completed ² | Total Positive Tests ³ | Total Negative Tests |
| 266,930 | 38,996 | 216,132 |
| Service Area Confirmed Cases | | |
| Bordertown Chinle Crownpoint | Fort Defiance Gallup Kayenta | Shiprock Tuba City Winslow |
| 8,509 5,580 2,940 | 3,633 4,841 2,712 | 5,136 3,714 1,975 |

Daily Confirmed Cases on Navajo Nation in All



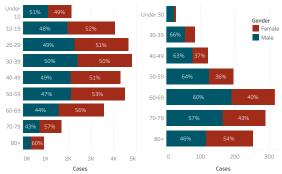




**Map reflects estimates on the total number of cases by population area since March 2020, NOT the number of cases in the past 7 or 14 days as presented in Gating Criteria. This map does not reflect current risk levels.

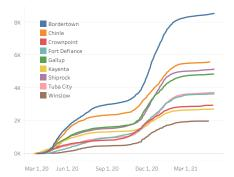
*Click on service area to display more information. Click outside service area to display Navajo Nation information. Ramah is included with Gallup service area and Alamo, Tohajiilee are included with Crownpoint

COVID-19 by Age Groups

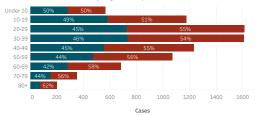


COVID-19 Deaths by Age Groups

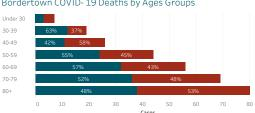
Total Count of Cases since March



Bordertown COVID-19 by Age Groups



Bordertown COVID- 19 Deaths by Ages Groups



- Some Cases are due to delayed reporting
 Multiple tests performed on same individuals have been de-duplicated.
 Alliculdes bordertown
 AThe recovery number has been revised to improve estimates on the numl

30-39

40-49

50-59 60-69 70-79