

Situation Report #431

Navajo Nation Dikos Ntsaaígíí-19 (COVID-19)



Last Updated: May 6, 2021

Navajo Nation Residents

Total	Confirmed C	ases¹	Total Recovered 4			Total Confirmed Deaths					
30,565 New Cases from Last Update: 13			29,213			1,282 New Death(s) Reported: 0					
Total	Tests Compl	eted²	Tota	al Positive Te	sts³	Total Negative Tests					
267,196			39,007			216,403					
Service Area Confirmed Cases											
Bordertown	Chinle	Crownpoint	Fort Defiance	Gallup	Kayenta	Shiprock	Tuba City	Winslow			
0.516	F F00	2 0 4 0	2 624	4 0 4 2	2 71 /	F 1 1 2	2 710	1 075			

Bordertown	Chinle	Crownpoint	Fort Defiance	Gallup	Kayenta	Shiprock	Tuba City	Winslow
8,516	5,580	2,940	3,634	4,843	2,714	5,142	3,718	1,975

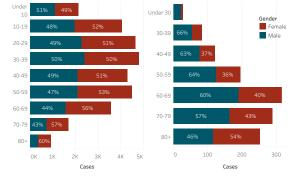
Daily Confirmed Cases on Navajo Nation in All 400 200 ■ 7 Day Avg 100 Total Count Mar 1, 20 Sep 1, 20 Dec 1, 20 Mar 1, 21



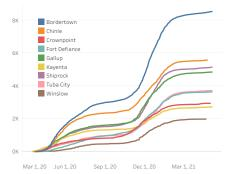
**Map reflects estimates on the total number of cases by population area since March 2020, NOT the number of cases in the past 7 or 14 days as presented in Gating Criteria. This map does not reflect current risk levels.

*Click on service area to display more information. Click outside service area to display Navajo Nation information. Ramah is included with Gallup service area and Alamo, Tohajiilee are included with Crownpoint

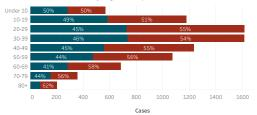
COVID-19 by Age Groups COVID-19 Deaths by Age Groups



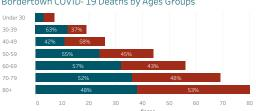
Total Count of Cases since March



Bordertown COVID-19 by Age Groups



Bordertown COVID- 19 Deaths by Ages Groups



- Some Cases are due to delayed reporting
 Multiple tests performed on same individuals have been de-duplicated.
 Alliculdes bordertown
 AThe recovery number has been revised to improve estimates on the numl

30-39 40-49

50-59 60-69 70-79