

Situation Report #433

Navajo Nation Dikos Ntsaaígíí-19 (COVID-19)

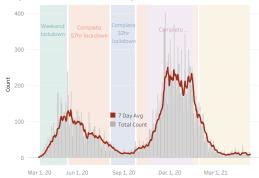


Last Updated: May 8, 2021

Navajo Nation Residents

Total Confirmed Cases ¹			Total Recovered 4			Total Confirmed Deaths		
30,590 New Cases from Last Update: 12			29,224			1,284 New Death(s) Reported: 1		
Total	Tests Compl	eted ²	Total Positive Tests ³			Total Negative Tests		
267,503			39,026			216,697		
Service Area Confirmed Cases								
Bordertown	Chinle	Crownpoint	Fort Defiance	Gallup	Kayenta	Shiprock	Tuba City	Winslow
8.524	5.584	2.940	3.635	4.852	2.719	5.145	3.722	1.974

Daily Confirmed Cases on Navajo Nation in All



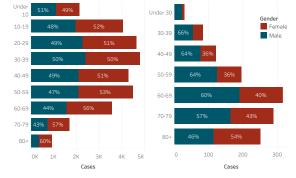
Navajo Nation Service Area Rates per 10,000 population



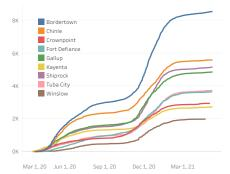
**Map reflects estimates on the total number of cases by population area since March 2020, NOT the number of cases in the past 7 or 14 days as presented in Gating Criteria. This map does not reflect current risk levels.

*Click on service area to display more information. Click outside service area to display Navajo Nation information. Ramah is included with Gallup service area and Alamo, Tohajiilee are included with Crownpoint

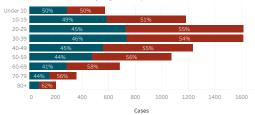
COVID-19 by Age Groups COVID-19 Deaths by Age Groups



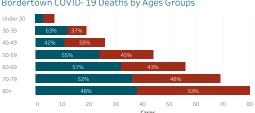
Total Count of Cases since March



Bordertown COVID-19 by Age Groups



Bordertown COVID- 19 Deaths by Ages Groups



- Some Cases are due to delayed reporting
 Multiple tests performed on same individuals have been de-duplicated.
 Alliculdes bordertown
 AThe recovery number has been revised to improve estimates on the numl

30-39

40-49

50-59 60-69 70-79