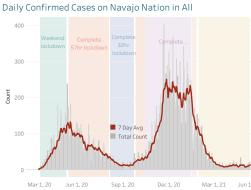
Situation Report #437



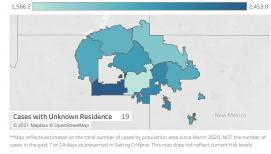
Navajo Nation Dikos Ntsaaígíí-19 (COVID-19) Last Updated: May 12, 2021

Navajo Nation Residents Total Confirmed Cases¹ Total Recovered Total Confirmed Deaths 30,662 29,265 1,285 20 New Death(s) Reported: 0 New Cases from Last Update: Total Tests Completed² Total Positive Tests³ Total Negative Tests 218,106 269,146 39,101 Service Area Confirmed Cases

Bordertown	Chinle	Crownpoint	Fort Defiance	Gallup	Kayenta	Shiprock	Tuba City	Winslow
8,548	5,587	2,943	3,652	4,864	2,721	5,166	3,731	1,979



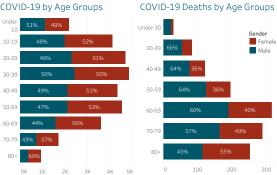
Navajo Nation Service Area Rates per 10,000 population



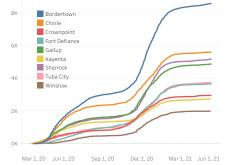
*Click on service area to display more information. Click outside service area to display Navajo Nation information. Ramah is included with Gallup service area and Alamo, Tohajiilee are included with Crownpo Jun 1, 21 service area.

Total Count of Cases since March

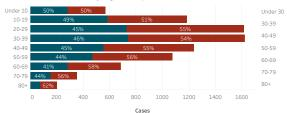
COVID-19 by Age Groups



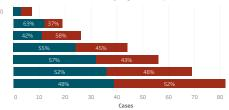
Cases



Cases Bordertown COVID-19 by Age Groups







Multiple tests performed on same individuals have been de-duplicated.
Includes bordertown

4.The recovery number has been Data is updated Monday - Friday

Data is reported by the Navajo Epide Please note the last updated date.

Date is based on notification by states

accuracy and reliability of the data, however, the data is provided "as is" without warranty of any kind. NDOH/NEC disclaims any responsibility as to the quality, accuracy, reliability, timeliness, usefulness or completeness or data or information as provided. Data should not be used as advice or be a substitute for specific advice from a professional. Please be aware that the data may contain errors in collection, analysis and representation and me not meet the needs or expectatio Made by: Tex Etsitty ..

es who survived the initial COVID-19 illness and are no longer contagiou