

Situation Report #438

Navajo Nation Dikos Ntsaaígíí-19 (COVID-19)



Last Updated: May 13, 2021

Navajo Nation Residents

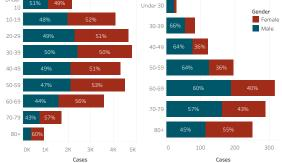
Total Confirmed Cases ¹	Total Recovered 4	Total Confirmed Deaths
30,677 New Cases from Last Update: 14	29,283	1,286 New Death(s) Reported: 1
Total Tests Completed ²	Total Positive Tests ³	Total Negative Tests
269,369	39,113	218,329

Service Area Confirmed Cases

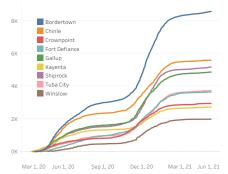
Bordertown	Chinle	Crownpoint	Fort Defiance	Gallup	Kayenta	Shiprock	Tuba City	Winslow	
8.550	5.589	2.944	3.654	4.865	2.722	5.169	3.732	1.983	

Navajo Nation Service Area Rates per 10,000 population Daily Confirmed Cases on Navajo Nation in All 1,567.0 400 200 ■ 7 Day Avg ■ Total Count Cases with Unknown Residence 19 100 **Map reflects estimates on the total number of cases by population area since March 2020, NOT the number of cases in the past 7 or 14 days as presented in Gating Criteria. This map does not reflect current risk levels. information. Ramah is included with Gallup service area and Alamo, Tohajiilee are included with Crownpoint Mar 1, 20 Sep 1, 20 Mar 1, 21 Jun 1, 21 service area.

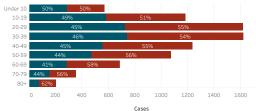




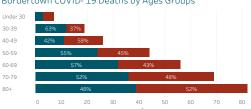
Total Count of Cases since March







Bordertown COVID- 19 Deaths by Ages Groups



- Some Cases are due to delayed reporting
 Multiple tests performed on same individuals have been de-duplicated.
 Alliculdes bordertown
 AThe recovery number has been revised to improve estimates on the numl

40-49

60-69 70-79