



Navajo Nation Dikos Ntsaaígíí-19 (COVID-19)



Last Updated: May 14, 2021

Navajo Nation Residents

Total Confirmed Cases ¹	Total Recovered ⁴	Total Confirmed Deaths ⁵		
30,693 New Cases from Last Update: 12	29,294	1,291 Death(s) Reported: 5		
Total Tests Completed ²	Total Positive Tests ³	Total Negative Tests		
269,860	39,138	218,750		
	Carries Area Confirmed Cases			

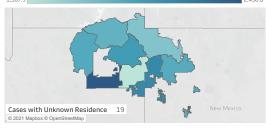
Service Area Confirmed Cases

Bordertown	Chinle	Crownpoint	Fort Defiance	Gallup	Kayenta	Shiprock	Tuba City	Winslow	
8.557	5.590	2.946	3.656	4.869	2.722	5.175	3.733	1.983	

Daily Confirmed Cases on Navajo Nation in All 1,567.9 400 200 ■ 7 Day Avg 100 Total Count

Mar 1, 21



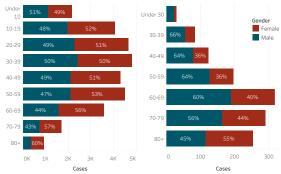


**Map reflects estimates on the total number of cases by population area since March 2020, NOT the number of cases in the past 7 or 14 days as presented in Gating Criteria. This map does not reflect current risk levels.

information. Ramah is included with Gallup service area and Alamo, Tohajiilee are included with Crownpoint Jun 1, 21 service area.

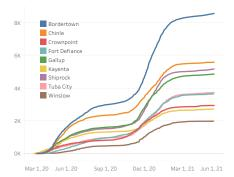
COVID-19 by Age Groups COVID-19 Deaths by Age Groups

Mar 1, 20

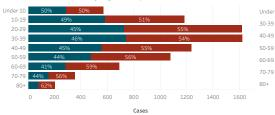


Sep 1, 20

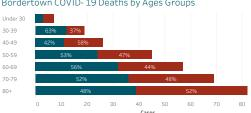
Total Count of Cases since March



Bordertown COVID-19 by Age Groups



Bordertown COVID- 19 Deaths by Ages Groups



40-49

Cases - Meets confirmatory laboratory evidence