Situation Report #443



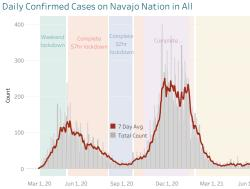
Navajo Nation Dikos Ntsaaígíí-19 (COVID-19)

Last Updated: May 18, 2021

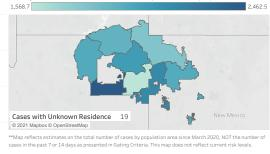
Navajo Nation Residents

Total Confirmed Cases ¹	Total Recovered ⁴	Total Confirmed Deaths ⁵
30,740 New Cases from Last Update: 18	29,353	1,295 Death(s) Reported: 2
Total Tests Completed ²	Total Positive Tests ³	Total Negative Tests
270,706	39,177	219,609
Service Area Confirmed Cases		

Bordertown Chinle Crownpoint Fort Defiance Gallup Winslow Shiprock Tuba City Kayenta 8,576 4,880 2,725 1,986 5,591 2,953 3,658 5,193 3,735



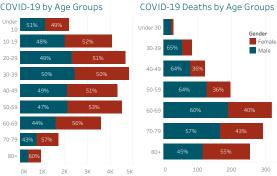
Navajo Nation Service Area Rates per 10,000 population



*Click on service area to display more information. Click outside service area to display Navajo Nation information. Ramah is included with Gallup service area and Alamo, Tohajiilee are included with Crownpoint Jun 1, 21 service area.

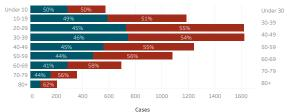
Total Count of Cases since March

COVID-19 by Age Groups



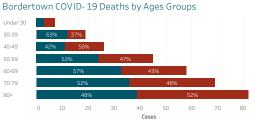


Bordertown COVID-19 by Age Groups





Mar 1, 20 Jun 1, 20 Sep 1, 20



Dec 1, 20

Mar 1, 21 Jun 1, 21

A. Michigan execution of the original and the originand and the original and the original and the original and the origi

Cases

Data is reported by the Navajo Epidemiology Center at different times throughout the we Please note the last updated date.

Cases - Meets confirmatory laboratory evidence

Date is based on notification by states.

accuracy and reliability of the data, however, the data is provided "as is" without warranty of any kind. NDDH/NEC disclaims any responsibility as to the quality, accuracy, reliability, timeliness, usefulness or completeness of data or information as provided. Data should not be used as advice or be a substitute for specific advice from a professional. Please be aware that the data may contain errors in collection, analysis and representation and ma