Situation Report #444

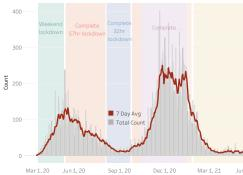


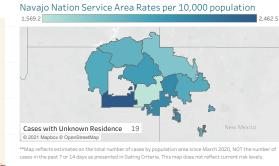
Navajo Nation Dikos Ntsaaígíí-19 (COVID-19) Last Updated: May 19, 2021

Navajo Nation Residents Total Confirmed Cases¹ Total Recovered Total Confirmed Deaths 29,356 30,747 1,297 9 Death(s) Reported: 2 New Cases from Last Update: Total Tests Completed² Total Positive Tests³ Total Negative Tests 219,855 271,015 39,187 Service Area Confirmed Cases

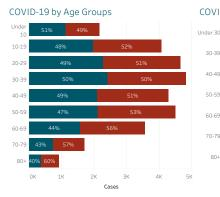
Bordertown	Chinle	Crownpoint	Fort Defiance	Gallup	Kayenta	Shiprock	Tuba City	Winslow
8,587	5,589	2,954	3,659	4,881	2,725	5,198	3,736	1,986



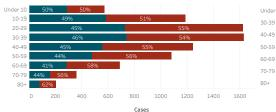




*Click on service area to display more information. Click outside service area to display Navajo Nation information. Ramah is included with Gallup service area and Alamo, Tohajiilee are included with Crownpoint Jun 1, 21 service area.



Bordertown COVID-19 by Age Groups





Cases

COVID-19 Deaths by Age Groups

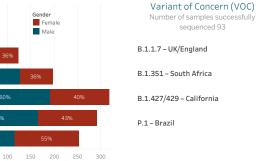
30-3

50-59

60-69

80

50



COVID-19 Cases attributed to

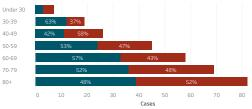
21

0

17

1

Bordertown COVID- 19 Deaths by Ages Groups



2. Moltiple tests per formed on same in 3.Includes bordertown 4.The recovery number has been revise Data is updated Monday - Friday 5.COVID deaths are those confirmed cas

Data is reported by the Navajo Epidemiology Center at different times throughout the w Please note the last updated date.

Cases - Meets confirmatory laboratory evidence

Date is based on notification by states.

accuracy and reliability of the data, however, the data is provided "as is" without warranty of any kind. NDOH/NEC disclaims any responsibility as to the quality, accuracy, reliability, timeliness, usefulness or completeness or data or information as provided. Data should not be used as advice or be a substitute for specific advice from a professional. Please be aware that the data may contain errors in collection, analysis and representation and ma