Situation Report #445



Navajo Nation Dikos Ntsaaígíí-19 (COVID-19)



Last Updated: May 20, 2021

Navajo Nation Residents

Total Confirmed Cases ¹	Total Recovered ⁴	Total Confirmed Deaths ⁵		
30,751 New Cases from Last Update: 4	29,361	1,297 Death(s) Reported: 0		
Total Tests Completed ²	Total Positive Tests ³	Total Negative Tests		
271,281	39,201	220,062		

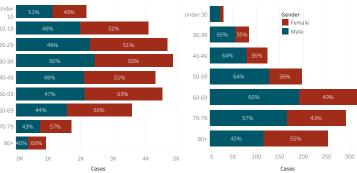
Service Area Confirmed Cases

Bordertown	Chinle	Crownpoint	Fort Defiance	Gallup	Kayenta	Shiprock	Tuba City	Winslow	
8.591	5.589	2.954	3.659	4.882	2.725	5.201	3.736	1.986	

Navajo Nation Service Area Rates per 10,000 population Daily Confirmed Cases on Navajo Nation in All 1,569.2 400 200 ■ 7 Day Avg Cases with Unknown Residence 19 100 Total Cour **Map reflects estimates on the total number of cases by population area since March 2020, NOT the number of cases in the past 7 or 14 days as presented in Gating Criteria. This map does not reflect current risk levels. *Click on service area to display more information. Click outside service area to display Navajo Nation information. Ramah is included with Gallup service area and Alamo, Tohajiilee are included with Crownpoint Jun 1, 21 service area. Mar 1, 20 Sep 1, 20 Dec 1, 20

COVID-19 Deaths by Age Groups





COVID-19 Cases attributed to Variant of Concern (VOC)

Number of samples successfully sequenced 93

21

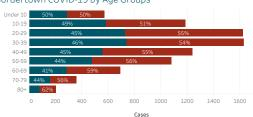
B.1.1.7 - UK/England

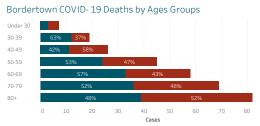
B.1.351 - South Africa

B.1.427/429 - California

P.1 - Brazil

Bordertown COVID-19 by Age Groups





Cases - Meets confirmatory laboratory evidence