Situation Report #446



Navajo Nation Dikos Ntsaaígíí-19 (COVID-19)

Last Updated: May 21, 2021

Navajo Nation Residents

Total Confirmed Cases ¹	Total Recovered ⁴	Total Confirmed Deaths ⁵
30,753 New Cases from Last Update: 2	29,361	1,297 Death(s) Reported: 0
Total Tests Completed ²	Total Positive Tests ³	Total Negative Tests
271,870	39,231	220,615

Service Area Confirmed Cases Chinle Crownpoint Fort Defiance Gallup Winslow Bordertown Tuba City Kayenta Shiprock 8,593 5,590 4,882 2,725 5,201 1,986 2,954 3,660 3,736



Sep 1, 20

Dec 1, 20

Under 30

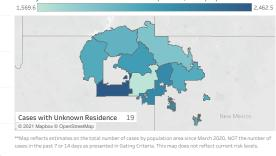
30-3

50-59

60-69

80

Navajo Nation Service Area Rates per 10,000 population



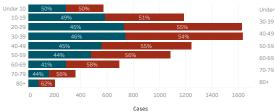
*Click on service area to display more information. Click outside service area to display Navajo Nation information. Ramah is included with Gallup service area and Alamo, Tohajiilee are included with Crownpoint Jun 1, 21 service area. Mar 1, 21

COVID-19 by Age Groups 10-19 20-2 30-39 40-49 50-5 60-69 70-79 80-ОК ЗК 4K 1K 2K Cases

Mar 1, 20

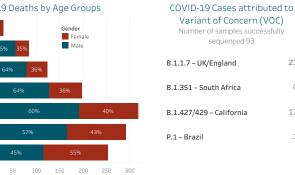
Jun 1, 20


Bordertown COVID-19 by Age Groups



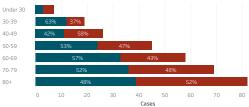
COVID-19 Deaths by Age Groups

Cases





Bordertown COVID- 19 Deaths by Ages Groups



A. Michigan execution of the original and the originand and the original and the original and the original and the origi

eting their case definit

Data is reported by the Navajo Epidemiology Center at different times throughout the w Please note the last updated date.

Cases - Meets confirmatory laboratory evidence

Date is based on notification by states.

accuracy and reliability of the data, however, the data is provided "as is" without warranty of any kind. NDDH/NEC disclaims any responsibility as to the quality, accuracy, reliability, timeliness, usefulness or completeness of data or information as provided. Data should not be used as advice or be a substitute for specific advice from a professional. Please be aware that the data may contain errors in collection, analysis and representation and ma