Situation Report #449



Navajo Nation Dikos Ntsaaígíí-19 (COVID-19)

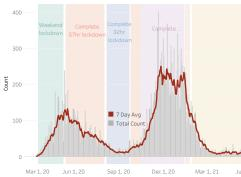
Last Updated: May 24, 2021

Navajo Nation Residents

Total Confirmed Cases ¹	Total Recovered ⁴	Total Confirmed Deaths ^₅		
30,780 New Cases from Last Update: 2	29,408	1,301 Death(s) Reported: 0		
Total Tests Completed ²	Total Positive Tests ³	Total Negative Tests		
272,446	39,260	221,213		
	Service Area Confirmed Cases			

Service Area committed cases									
Bordertown	Chinle	Crownpoint	Fort Defiance	Gallup	Kayenta	Shiprock	Tuba City	Winslow	
8,602	5,595	2,959	3,663	4,883	2,729	5,208	3,738	1,986	

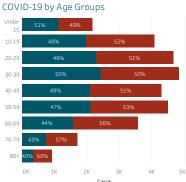




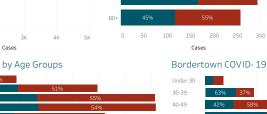
Navajo Nation Service Area Rates per 10,000 population



*Click on service area to display more information. Click outside service area to display Navajo Nation information. Ramah is included with Gallup service area and Alamo, Tohajiilee are included with Crownpoint Jun 1, 21 service area.



Bordertown COVID-19 by Age Groups



Under 30

30-3

50-59

60-69

COVID-19 Deaths by Age Groups

Gender

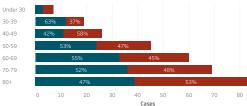
Female

Male



Bordertown COVID- 19 Deaths by Ages Groups

80+



96 200 400 600

0

Under 10

30-3 40.49

50-59

70.79 449

80-

1200 1400 1600

800 1000

Cases

L multiple tests per lo meet of same monutains mere teen recorplicates.
3.Includes bordertown
4.The recovery number has been revised to improve estimates on the number of cases who survived the initial COVID-19 illness and are no longer contagious.
Data is updated Monday- Fridagy
5.COVID deaths are those confirmed cases reported to the State of Arizona, New Mexico and Utah who have a death certificate meeting their case definition for a COVID death and notification can take several months. It is in Data reflects cases reported of the previous day.

Data is reported by the Navajo Epidemiology Center at different times throughout the we Please note the last updated date.

Cases - Meets confirmatory laboratory evidence

Date is based on notification by states.