



# Navajo Nation Dikos Ntsaaígíí-19 (COVID-19)



Last Updated: May 25, 2021

### Navajo Nation Residents

Total Confirmed Cases <sup>1</sup>	Total Recovered <sup>4</sup>	Total Confirmed Deaths <sup>5</sup>		
30,785 New Cases from Last Update: 6	29,426	1,302 Death(s) Reported: 1		
Total Tests Completed <sup>2</sup>	Total Positive Tests <sup>3</sup>	Total Negative Tests		
272,660	39,264	221,396		

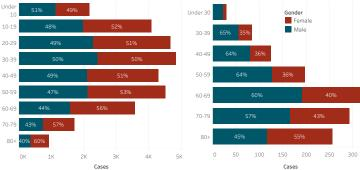
#### Service Area Confirmed Cases

Bordertown	Chinle	Crownpoint	Fort Defiance	Gallup	Kayenta	Shiprock	Tuba City	Winslow	
8.610	5.596	2.959	3.663	4.883	2.729	5.212	3.738	1.986	

# Navajo Nation Service Area Rates per 10,000 population Daily Confirmed Cases on Navajo Nation in All 400 200 Cases with Unknown Residence 19 100 Total Cour \*\*Map reflects estimates on the total number of cases by population area since March 2020, NOT the number of cases in the past 7 or 14 days as presented in Gating Criteria. This map does not reflect current risk levels. \*Click on service area to display more information. Click outside service area to display Navajo Nation information. Ramah is included with Gallup service area and Alamo, Tohajiilee are included with Crownpoint Jun 1, 21 service area. Mar 1, 20

COVID-19 Deaths by Age Groups

## COVID-19 by Age Groups



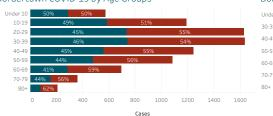
#### COVID-19 Cases attributed to Variant of Concern (VOC)

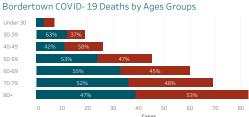
Number of samples successfully sequenced 120

B.1.1.7 - UK/England 38 B.1.351 - South Africa B.1.427/429 - California

P.1 - Brazil







Data reflects cases reported of the previous day.

Cases - Meets confirmatory laboratory evidence