Situation Report #451

Last Updated: May 26, 2021



38

0

18

2

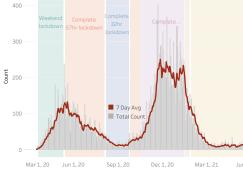
Navajo Nation Dikos Ntsaaígíí-19 (COVID-19)

Navajo Nation Residents Total Confirmed Cases¹ Total Recovered Total Confirmed Deaths 30,793 29,424 1,306 6 Death(s) Reported: 4 New Cases from Last Update: Total Tests Completed² Total Positive Tests³ Total Negative Tests 221,664 272,997 39,272 Service Area Confirmed Cases

| Bordertown | Chinle | Crownpoint | Fort Defiance | Gallup | Kayenta | Shiprock | Tuba City | Winslow |
|------------|--------|------------|---------------|--------|---------|----------|-----------|---------|
| 8,612 | 5,596 | 2,959 | 3,664 | 4,885 | 2,732 | 5,214 | 3,738 | 1,986 |

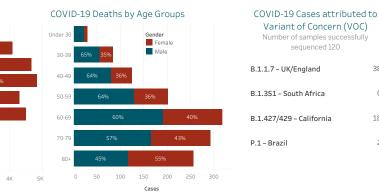








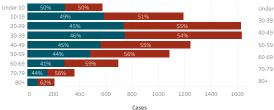
*Click on service area to display more information. Click outside service area to display Navajo Nation information. Ramah is included with Gallup service area and Alamo, Tohajiilee are included with Crownpoint Jun 1, 21 service area.



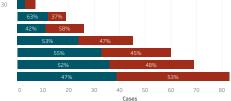
2K Bordertown COVID-19 by Age Groups

Зk

Cases







COVID-19 by Age Groups

10-19

20-2

30-39

40-49

50-5

60-69

70-79

80

ОK

1K

3.Includes bordertown 4.The recovery number has been revised Data is updated Monday - Friday 5.COVID deaths are those confirmed cas

Data is reported by the Navajo Epidemiology Center at different times throughout the w Please note the last updated date.

Cases - Meets confirmatory laboratory evidence

Date is based on notification by states.

accuracy and reliability of the data, however, the data is provided "as is" without warranty of any kind. NDOH/NEC disclaims any responsibility as to the quality, accuracy, reliability, timeliness, usefulness or completeness or data or information as provided. Data should not be used as advice or be a substitute for specific advice from a professional. Please be aware that the data may contain errors in collection, analysis and representation and ma