Situation Report #452



38

0

18

2

Navajo Nation Dikos Ntsaaígíí-19 (COVID-19)

Last Updated: May 27, 2021 Navajo Nation Residents Total Confirmed Cases¹ Total Recovered Total Confirmed Deaths 30,815 29,436 1,318 3 Death(s) Reported: 0 New Cases from Last Update Total Tests Completed² Total Positive Tests³ Total Negative Tests 222,008 273,370 39,286 Service Area Confirmed Cases

							-	
Bordertown	Chinle	Crownpoint	Fort Defiance	Gallup	Kayenta	Shiprock	Tuba City	Winslow
8,628	5,596	2,961	3,668	4,891	2,734	5,222	3,738	1,986

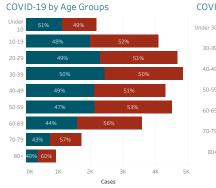




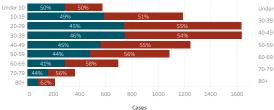
Navajo Nation Service Area Rates per 10,000 population



*Click on service area to display more information. Click outside service area to display Navajo Nation information. Ramah is included with Gallup service area and Alamo, Tohajiilee are included with Crownpoint Jun 1, 21 service area.



Bordertown COVID-19 by Age Groups





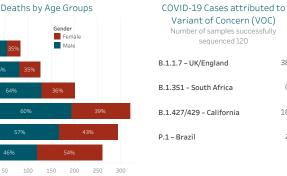
Cases

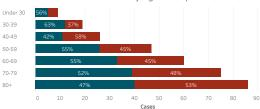
30-3

50-59

60-69

80





2. Moltiple tests per formed on same in 3.Includes bordertown 4.The recovery number has been revise Data is updated Monday - Friday 5.COVID deaths are those confirmed cas

Data is reported by the Navajo Epidemiology Center at different times throughout the w Please note the last updated date.

Cases - Meets confirmatory laboratory evidence

Date is based on notification by states.

accuracy and reliability of the data, however, the data is provided "as is" without warranty of any kind. NDOH/NEC disclaims any responsibility as to the quality, accuracy, reliability, timeliness, usefulness or completeness or data or information as provided. Data should not be used as advice or be a substitute for specific advice from a professional. Please be aware that the data may contain errors in collection, analysis and representation and ma

Bordertown COVID- 19 Deaths by Ages Groups