



# Navajo Nation Dikos Ntsaaígíí-19 (COVID-19)



Last Updated: May 28, 2021

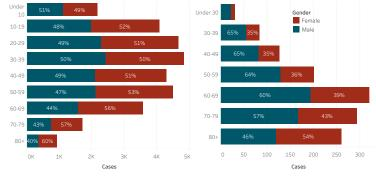
## Navajo Nation Residents

Total Confirmed Cases <sup>1</sup>	Total Recovered <sup>4</sup>	Total Confirmed Deaths 5		
30,825 New Cases from Last Update: 10	29,454	1,318 Death(s) Reported: 0 Total Negative Tests		
Total Tests Completed <sup>2</sup>	Total Positive Tests <sup>3</sup>			
273,710	39,298	222,346		
	Service Area Confirmed Cases			

Bordertown	Chinle	Crownpoint	Fort Defiance	Gallup	Kayenta	Shiprock	Tuba City	Winslow
8.634	5.596	2.961	3.668	4.896	2.734	5.226	3.739	1.986

## Navajo Nation Service Area Rates per 10,000 population Daily Confirmed Cases on Navajo Nation in All 400 200 Cases with Unknown Residence 19 100 Total Cou \*\*Map reflects estimates on the total number of cases by population area since March 2020, NOT the number of cases in the past 7 or 14 days as presented in Gating Criteria. This map does not reflect current risk levels. \*Click on service area to display more information. Click outside service area to display Navajo Nation information. Ramah is included with Gallup service area and Alamo, Tohajiilee are included with Crownpoint Mar 1, 20 Dec 1, 20 Jun 1, 21 service area.

COVID-19 by Age Groups COVID-19 Deaths by Age Groups



### COVID-19 Cases attributed to Variant of Concern (VOC)

Number of samples successfully

38

sequenced 120

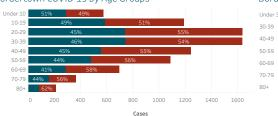
B.1.1.7 - UK/England

B.1.351 - South Africa

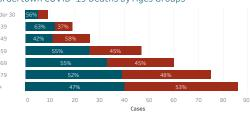
B.1.427/429 - California

P.1 - Brazil

## Bordertown COVID-19 by Age Groups







Cases - Meets confirmatory laboratory evidence