

Situation Report #458

Navajo Nation Dikos Ntsaaígíí-19 (COVID-19)



Last Updated: June 2, 2021

Navajo Nation Residents

| Total Confirmed Cases ¹ | Total Recovered ⁴ | Total Confirmed Deaths ⁵ |
|--------------------------------------|-----------------------------------|-------------------------------------|
| 30,847 New Cases from Last Update: 6 | 29,483 | 1,322 Death(s) Reported: 0 |
| Total Tests Completed ² | Total Positive Tests ³ | Total Negative Tests |
| 274,142 | 39,318 | 223,071 |
| | | |

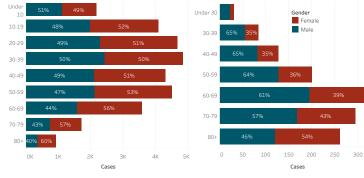
Service Area Confirmed Cases

| Bordertown | Chinle | Crownpoint | Fort Defiance | Gallup | Kayenta | Shiprock | Tuba City | Winslow | |
|------------|--------|------------|---------------|--------|---------|----------|-----------|---------|--|
| 8.644 | 5.596 | 2.964 | 3.669 | 4.898 | 2.736 | 5.231 | 3.746 | 1.988 | |

Navajo Nation Service Area Rates per 10,000 population Daily Confirmed Cases on Navajo Nation in All 400 200 Cases with Unknown Residence 19 100 Total Cou **Map reflects estimates on the total number of cases by population area since March 2020, NOT the number of cases in the past 7 or 14 days as presented in Gating Criteria. This map does not reflect current risk levels. *Click on service area to display more information. Click outside service area to display Navajo Nation information. Ramah is included with Gallup service area and Alamo, Tohajiilee are included with Crownpoint Jun 1, 21 service area. Mar 1, 20 Dec 1, 20

COVID-19 Deaths by Age Groups





COVID-19 Cases attributed to Variant of Concern (VOC)

Number of samples successfully

38

sequenced 120

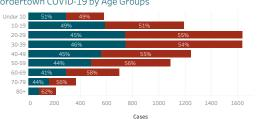
B.1.1.7 - UK/England

B.1.351 - South Africa

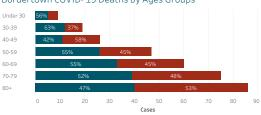
B.1.427/429 - California

P.1 - Brazil

Bordertown COVID-19 by Age Groups



Bordertown COVID- 19 Deaths by Ages Groups Under 30



Data reflects cases reported of the previous day.

Cases - Meets confirmatory laboratory evidence