



Navajo Nation Dikos Ntsaaígíí-19 (COVID-19)



Last Updated: June 4, 2021

Navajo Nation Residents

Total Confirmed Cases ¹	Total Recovered ⁴	Total Confirmed Deaths 5 1,329 Death(s) Reported: 1 Total Negative Tests 223,546		
30,867 New Cases from Last Update: 5	29,489			
Total Tests Completed ²	Total Positive Tests ³			
275,001	39,340			
	Committee Aurora Comfirment d Construction			

Service Area Confirmed Cases

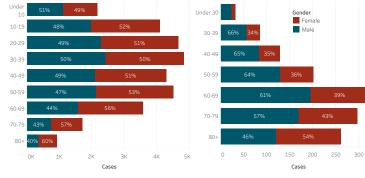
Bordertown	Chinle	Crownpoint	Fort Defiance	Gallup	Kayenta	Shiprock	Tuba City	Winslow	
8.647	5.599	2.967	3.670	4.901	2.737	5.238	3.748	1.988	

Navajo Nation Service Area Rates per 10,000 population Daily Confirmed Cases on Navajo Nation in All 400 200 Cases with Unknown Residence 19 100 Total Cou **Map reflects estimates on the total number of cases by population area since March 2020, NOT the number of cases in the past 7 or 14 days as presented in Gating Criteria. This map does not reflect current risk levels. *Click on service area to display more information. Click outside service area to display Navajo Nation information. Ramah is included with Gallup service area and Alamo, Tohajiilee are included with Crownpoint Jun 1, 21 service area. Mar 1, 20 Jun 1, 20 Dec 1, 20

COVID-19 Deaths by Age Groups

Female

COVID-19 by Age Groups



COVID-19 Cases attributed to Variant of Concern (VOC)

Number of samples successfully

sequenced 120

38

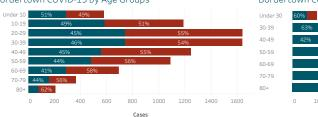
B.1.1.7 - UK/England

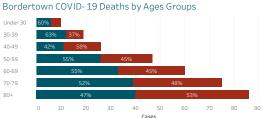
B.1.351 - South Africa

B.1.427/429 - California

P.1 - Brazil

Bordertown COVID-19 by Age Groups





Data reflects cases reported of the previous day.

Cases - Meets confirmatory laboratory evidence