Situation Report #462



,465.0

38

0

18

2

Navajo Nation Dikos Ntsaaígíí-19 (COVID-19)

Last Updated: June 7, 2021 Navajo Nation Residents Total Confirmed Cases¹ Total Recovered Total Confirmed Deaths 29,509 30,886 1,333 3 Death(s) Reported: $\mathbf{0}$ New Cases from Last Update: Total Tests Completed² Total Positive Tests³ Total Negative Tests 224,362 275,888 39,375 Service Area Confirmed Cases

Bordertown	Chinle	Crownpoint	Fort Defiance	Gallup	Kayenta	Shiprock	Tuba City	Winslow
8,657	5,612	2,968	3,670	4,902	2,738	5,241	3,748	1,988



7 Day Av

Total Cou

Sep 1, 20

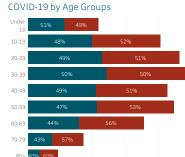
Dec 1, 20

Mar 1, 21

Navajo Nation Service Area Rates per 10,000 population



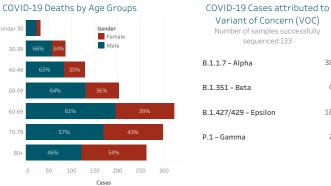
*Click on service area to display more information. Click outside service area to display Navajo Nation information. Ramah is included with Gallup service area and Alamo, Tohajiilee are included with Crownpoint Jun 1, 21 service area.



Jun 1, 20

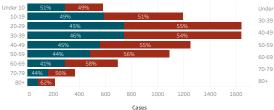
Mar 1, 20

COVID-19 Deaths by Age Groups



Bordertown COVID-19 by Age Groups

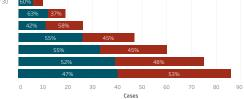
2К



4

Зk Cases





ОK

1K

3.Includes bordertown 4.The recovery number has been revised Data is updated Monday - Friday 5.COVID deaths are those confirmed cas

Data is reported by the Navajo Epidemiology Center at different times throughout the we Please note the last updated date.

Cases - Meets confirmatory laboratory evidence

Date is based on notification by states.

accuracy and reliability of the data, however, the data is provided "as is" without warranty of any kind. NDOH/NEC disclaims any responsibility as to the quality, accuracy, reliability, timeliness, usefulness or completeness or data or information as provided. Data should not be used as advice or be a substitute for specific advice from a professional. Please be aware that the data may contain errors in collection, analysis and representation and ma