



Navajo Nation Dikos Ntsaaígíí-19 (COVID-19)



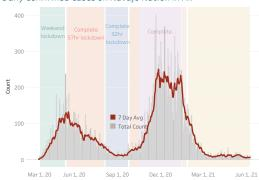
Last Updated: June 9, 2021

Navajo Nation Residents

Total Confirmed Cases ¹	Total Recovered ⁴	Total Confirmed Deaths 5 1,334 Death(s) Reported: 1 Total Negative Tests		
30,897 New Cases from Last Update: 11	29,514			
Total Tests Completed ²	Total Positive Tests ³			
276,255	39,380	224,722		
	Service Area Confirmed Cases			

Bordertown	Chinle	Crownpoint	Fort Defiance	Gallup	Kayenta	Shiprock	Tuba City	Winslow
8,660	5,612	2,971	3,671	4,902	2,738	5,246	3,749	1,989

Daily Confirmed Cases on Navajo Nation in All



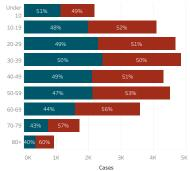




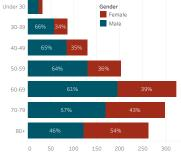
**Map reflects estimates on the total number of cases by population area since March 2020, NOT the number of cases in the past 7 or 14 days as presented in Gating Criteria. This map does not reflect current risk levels.

*Click on service area to display more information. Click outside service area to display Navajo Nation information. Ramah is included with Gallup service area and Alamo, Tohajiilee are included with Crownpoint

COVID-19 by Age Groups



COVID-19 Deaths by Age Groups



COVID-19 Cases attributed to Variant of Concern (VOC)

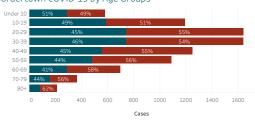
Number of samples successfully

sequenced 133 B.1.1.7 - Alpha 38 B.1.351 - Beta

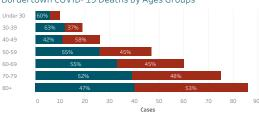
B.1.427/429 - Epsilon

P.1 – Gamma

Bordertown COVID-19 by Age Groups



Bordertown COVID- 19 Deaths by Ages Groups



Data reflects cases reported of the previous day.

Cases - Meets confirmatory laboratory evidence