



Navajo Nation Dikos Ntsaaígíí-19 (COVID-19)



Last Updated: June 10, 2021

Navajo Nation Residents

Total Confirmed Cases ¹	Total Recovered ⁴	Total Confirmed Deaths ⁵
30,906 New Cases from Last Update: 9	29,518	1,334 Death(s) Reported: 0
Total Tests Completed ²	Total Positive Tests ³	Total Negative Tests
276,904	39,405	225,321

Service Area Confirmed Cases

Bordertown	Chinle	Crownpoint	Fort Defiance	Gallup	Kayenta	Shiprock	Tuba City	Winslow	
8.663	5.612	2.971	3.671	4.903	2.740	5.247	3.754	1.989	

Daily Confirmed Cases on Navajo Nation in All 400 200 100

Dec 1, 20



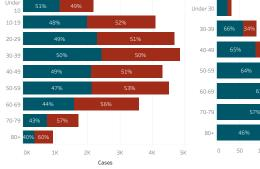
**Map reflects estimates on the total number of cases by population area since March 2020, NOT the number of cases in the past 7 or 14 days as presented in Gating Criteria. This map does not reflect current risk levels.

*Click on service area to display more information. Click outside service area to display Navajo Nation information. Ramah is included with Gallup service area and Alamo, Tohajiilee are included with Crownpoint service area.

COVID-19 by Age Groups

Jun 1, 20

Mar 1, 20





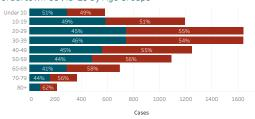


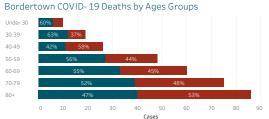
COVID-19 Cases attributed to Variant of Concern (VOC)

Number of samples successfully sequenced 133

B.1.1.7 – Alpha	38
B.1.351 - Beta	0
B.1.427/429 - Epsilon	18
P.1 – Gamma	2

Bordertown COVID-19 by Age Groups





Data reflects cases reported of the previous day.

Cases - Meets confirmatory laboratory evidence