Situation Report #468



2,466.2

## Navajo Nation Dikos Ntsaaígíí-19 (COVID-19)

Last Updated: June 14, 2021

## Navajo Nation Residents

Total Confirmed Cases <sup>1</sup>	Total Recovered <sup>4</sup>	Total Confirmed Deaths $^{5}$		
30,927 New Cases from Last Update: 1	29,533	1,340 Death(s) Reported: 0		
Total Tests Completed <sup>2</sup>	Total Positive Tests <sup>3</sup>	Total Negative Tests		
277,650	39,435	226,079		
	Service Area Confirmed Cases			

Service Area commined cases									
Bordertown	Chinle	Crownpoint	Fort Defiance	Gallup	Kayenta	Shiprock	Tuba City	Winslow	
8,668	5,619	2,973	3,672	4,903	2,740	5,256	3,756	1,989	



Sep 1, 20

Dec 1, 20

Mar 1, 21

30-3

50-59

60-69

80-

Daily Confirmed Cases on Navajo Nation in All

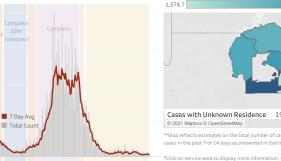
300

200 200

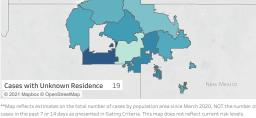
100

Mar 1, 20

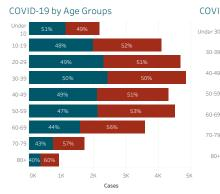
Jun 1, 20



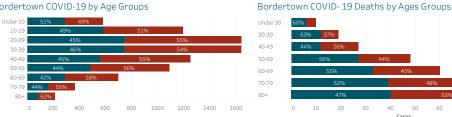
Navajo Nation Service Area Rates per 10,000 population



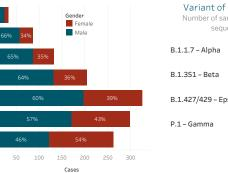
\*Click on service area to display more information. Click outside service area to display Navajo Nation information. Ramah is included with Gallup service area and Alamo, Tohajiilee are included with Crownpoint Jun 1, 21 service area.



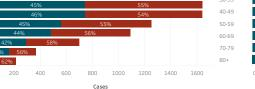
Bordertown COVID-19 by Age Groups



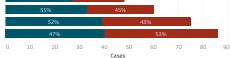












L multiple tests per lo meet of same monutains mere test per location and test per lo Data reflects cases reported of the previous day.

Data is reported by the Navajo Epidemiology Center at different times throughout the we Please note the last updated date.

Cases - Meets confirmatory laboratory evidence

Date is based on notification by states.

In a user as provided by the webpy degen unnet to intern to internet on the second of the second of