



Navajo Nation Dikos Ntsaaígíí-19 (COVID-19)



Last Updated: June 17, 2021

Navajo Nation Residents

Total Confirmed Cases ¹	Total Recovered ⁴	Total Confirmed Deaths ⁵
30,948 New Cases from Last Update: 12	29,555	1,343 Death(s) Reported: 1
Total Tests Completed ²	Total Positive Tests ³	Total Negative Tests
278,551	39,476	226,892

Service Area Confirmed Cases

Bordertown	Chinle	Crownpoint	Fort Defiance	Gallup	Kayenta	Shiprock	Tuba City	Winslow	
8.673	5.621	2.976	3.674	4.904	2.741	5.266	3.756	1.991	

Daily Confirmed Cases on Navajo Nation in All 400 200 100

Dec 1, 20

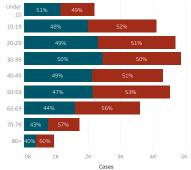


**Map reflects estimates on the total number of cases by population area since March 2020, NOT the number of cases in the past 7 or 14 days as presented in Gating Criteria. This map does not reflect current risk levels.

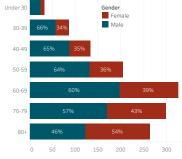
*Click on service area to display more information. Click outside service area to display Navajo Nation information. Ramah is included with Gallup service area and Alamo, Tohajiilee are included with Crownpoint

COVID-19 by Age Groups

Mar 1, 20






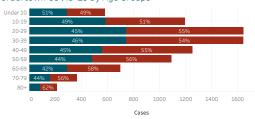


COVID-19 Cases attributed to Variant of Concern (VOC)

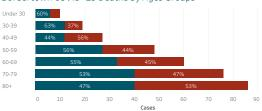
Number of samples successfully sequenced 133



Bordertown COVID-19 by Age Groups







Data reflects cases reported of the previous day.

Cases - Meets confirmatory laboratory evidence