



Navajo Nation Dikos Ntsaaígíí-19 (COVID-19)



Last Updated: June 22, 2021

Navajo Nation Residents

Total Confirmed Cases ¹	Total Recovered ⁴	Total Confirmed Deaths ⁵	
30,972 New Cases from Last Update: 5	29,581	1,347 Death(s) Reported: 1	
Total Tests Completed ²	Total Positive Tests ³	Total Negative Tests	
279,501	39,499	227,760	

Service Area Confirmed Cases

Bordertown	Chinle	Crownpoint	Fort Defiance	Gallup	Kayenta	Shiprock	Tuba City	Winslow	
8.689	5.626	2.977	3.675	4.906	2.742	5.274	3.762	1.991	

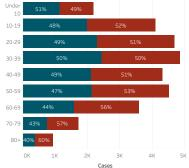
Daily Confirmed Cases on Navajo Nation in All 400 200 Cases with Unknown Residence 19 7 Day Avg 100 © 2021 Mapbox © OpenStreetMap Mar 1, 20 Jun 1, 20 Sep 1, 20 Dec 1, 20 Mar 1, 21



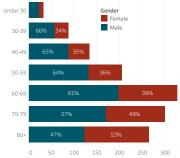
**Map reflects estimates on the total number of cases by population area since March 2020, NOT the number of cases in the past 7 or 14 days as presented in Gating Criteria. This map does not reflect current risk levels.

*Click on service area to display more information. Click outside service area to display Navajo Nation information. Ramah is included with Gallup service area and Alamo, Tohajiilee are included with Crownpoint

COVID-19 by Age Groups





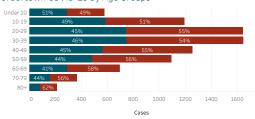


COVID-19 Cases attributed to Variant of Concern (VOC)

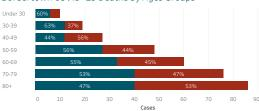
Number of samples successfully

sequenced 392	
B.1.1.7 - Alpha	74
B.1.351 - Beta	0
B.1.427/429 - Epsilon	20
P.1 – Gamma	4
B.1.617.2 - Delta	0

Bordertown COVID-19 by Age Groups



Bordertown COVID- 19 Deaths by Ages Groups Under 30



Data reflects cases reported of the previous day.

Cases - Meets confirmatory laboratory evidence