Situation Report #482



2,469.9

58

90

Navajo Nation Dikos Ntsaaígíí-19 (COVID-19)

Last Updated: June 30, 2021

Navajo Nation Residents

Total Confirmed Cases ¹	Total Recovered ⁴	Total Confirmed Deaths ⁵					
31,004 New Cases from Last Update: 6	29,615	1,354 Death(s) Reported: 2					
Total Tests Completed ²	Total Positive Tests ³	Total Negative Tests					
281,439	39,562	229,597					
Service Area Confirmed Cases							

Bordertown	Chinle	Crownpoint	Fort Defiance	Gallup	Kayenta	Shiprock	Tuba City	Winslow
8,705	5,633	2,977	3,681	4,912	2,747	5,279	3,764	1,992

1,578.6

Gender

Female

200 250

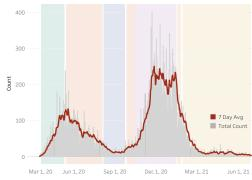
Cases

300

Bordertown COVID- 19 Deaths by Ages Groups

Male

Daily Confirmed Cases on Navajo Nation in All



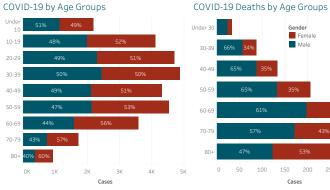


Navajo Nation Service Area Rates per 10,000 population

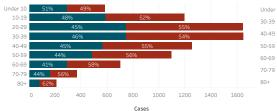


**Map reflects estimates on the total number of cases by population area since March 2020, NOT the number of cases in the past 7 or 14 days as presented in Gating Criteria. This map does not reflect current risk levels.

*Click on service area to display more information. Click outside service area to display Navajo Nation information. Ramah is included with Gallup service area and Alamo, Tohajiilee are included with Crownpoint service area.



Bordertown COVID-19 by Age Groups





0 B.1.427/429 - Epsilon 18 P.1 – Gamma 4 B.1.617.2 - Delta 1

COVID-19 Cases attributed to

PCR Assay Results

Alpha	31
Beta/Gamma	3
Epsilon	2
Delta/Epsilon	7

Under 30 60%

70-79 80+ 10 20 30 40 50 60 70 80 0 Cases

L multiple tests per lo merod is same monutabas mare used test periodes.
3.Includes bordertown
4.The recovery number has been revised to improve estimates on the number of cases who survived the initial COVID-19 illness and are no longer contagious.
Data is updated Monday- Fridagy
5.COVID deaths are those confirmed cases reported to the State of Arizona, New Maxico and Utah who have a death certificate meeting their case definition for a COVID death and notification can take several months. It is in Data reflects cases reported of the previous day.

50 100 150

Data is reported by the Navajo Epidemiology Center at different times throughout the we Please note the last updated date.

Cases - Meets confirmatory laboratory evidence

Date is based on notification by states.

rm uses a provided by therefore because in the interview of the interview