# Situation Report #487



## Navajo Nation Dikos Ntsaaígíí-19 (COVID-19)



Last Updated: July 6, 2021

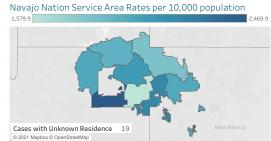
### Navajo Nation Residents

Total Confirmed Cases <sup>1</sup>	Total Recovered <sup>4</sup>	Total Confirmed Deaths <sup>5</sup>	
31,035 New Cases from Last Update: 7	29,639	1,357 Death(s) Reported: 0	
Total Tests Completed <sup>2</sup>	Total Positive Tests <sup>3</sup>	Total Negative Tests	
282,715	39,613	230,781	

#### Service Area Confirmed Cases

Bordertown	Chinle	Crownpoint	Fort Defiance	Gallup	Kayenta	Shiprock	Tuba City	Winslow
8,716	5,636	2,984	3,684	4,917	2,747	5,286	3,770	1,992

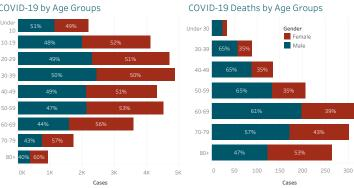
# Daily Confirmed Cases on Navajo Nation in All 400 200 7 Day Avg Mar 1, 20 Sep 1, 20 Dec 1, 20 Jun 1, 21



\*\*Map reflects estimates on the total number of cases by population area since March 2020, NOT the number of cases in the past 7 or 14 days as presented in Gating Criteria. This map does not reflect current risk levels.

\*Click on service area to display more information. Click outside service area to display Navajo Nation information. Ramah is included with Gallup service area and Alamo, Tohajiilee are included with Crownpoint

### COVID-19 by Age Groups



### COVID-19 Cases attributed to Variant of Concern (VOC)

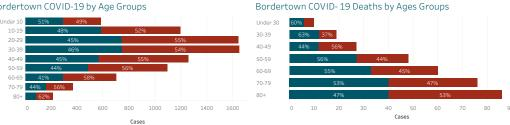
Number of samples successfully sequenced 392

B.1.1.7 – Alpha	58
B.1.351 - Beta	0
B.1.427/429 - Epsilon	18
P.1 – Gamma	4
B.1.617.2 - Delta	1

#### PCR Assay Results

Alpha	31
Beta/Gamma	3
Epsilon	2
Delta/Epsilon	7

### Bordertown COVID-19 by Age Groups



Data reflects cases reported of the previous day.

Cases - Meets confirmatory laboratory evidence