Situation Report #493

Last Updated: July 13, 2021



1,995

2,473.7

114

0

4

9

20

5

11

Navajo Nation Dikos Ntsaaígíí-19 (COVID-19)

Navajo Nation Residents Total Confirmed Cases¹ Total Recovered Total Confirmed Deaths 31,107 29,666 1,361 6 . Death(s) Reported: 0 New Cases from Last Update: Total Tests Completed² Total Positive Tests³ Total Negative Tests 232,350 284,540 39,716 Service Area Confirmed Cases Crownpoint Fort Defiance Gallup Chinle Winslow Bordertown Tuba City

1,581.2

Kayenta

Cases with Unknown Residence

© 2021 Mapbox © OpenStreetMap

Shiprock

Navajo Nation Service Area Rates per 10,000 population

19

**Map reflects estimates on the total number of cases by population area since March 2020, NOT the number cases in the past 7 or 14 days as presented in Gating Criteria. This map does not reflect current risk levels. *Click on service area to display more information. Click outside service area to display Navajo Nation information. Ramah is included with Gallup service area and Alamo, Tohajiilee are included with Crownpoint

Alpha

Beta

Gamma

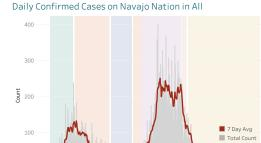
Delta

Epsilon

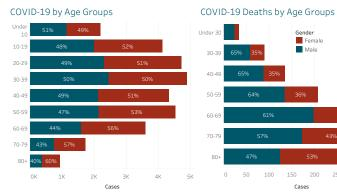
8,733 2,757 5,295 5,644 2,987 3,687 4,931

30-3

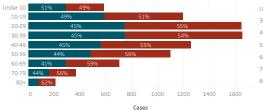
80



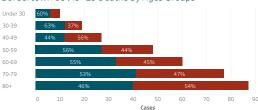
Mar 1, 20 Jun 1, 20 Sep 1, 20 Dec 1, 20 Mar 1, 21 Jun 1, 21



Bordertown COVID-19 by Age Groups







Bordertown COVID- 19 Deaths by Ages Groups

2. Moltiple tests per formed on sam 3. Includes bordertown 4. The recovery number has been re Data is updated Monday - Friday 5.COVID deaths are those confirme

Data is reported by the Navajo Epidemiology Center at different times throughout the w Please note the last updated date.

Cases - Meets confirmatory laboratory evidence

Date is based on notification by states.

accuracy and reliability of the data, however, the data is provided "as is" without warranty of any kind. NDOH/NEC disclaims any responsibility as to the quality, accuracy, reliability, timeliness, usefulness or completeness or data or information as provided. Data should not be used as advice or be a substitute for specific advice from a professional. Please be aware that the data may contain errors in collection, analysis and representation and ma

Gender Female Male

service area.

COVID-19 Cases attributed to Variant of Concern (VOC)

Number of samples successfully

sequenced 461

3,792