



Navajo Nation Dikos Ntsaaígíí-19 (COVID-19)



Last Updated: July 15, 2021

Navajo Nation Residents

Total Confirmed Cases ¹	Total Recovered 4	Total Confirmed Deaths ⁵		
31,154 New Cases from Last Update: 22	29,682	1,364 Death(s) Reported: 1		
Total Tests Completed ²	Total Positive Tests ³	Total Negative Tests		
285,723	39,780	233,454		

Service Area Confirmed Cases

Bordertown	Chinle	Crownpoint	Fort Defiance	Gallup	Kayenta	Shiprock	Tuba City	Winslow
8,741	5,649	2,988	3,691	4,942	2,763	5,305	3,802	1,995

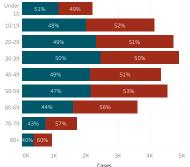
Daily Confirmed Cases on Navajo Nation in All 1,582.9 400 200 7 Day Avg © 2021 Mapbox © OpenStreetMap Mar 1, 20 Jun 1, 20 Sep 1, 20 Dec 1, 20 Mar 1, 21



**Map reflects estimates on the total number of cases by population area since March 2020, NOT the number of cases in the past 7 or 14 days as presented in Gating Criteria. This map does not reflect current risk levels.

*Click on service area to display more information. Click outside service area to display Navajo Nation information. Ramah is included with Gallup service area and Alamo, Tohajiilee are included with Crownpoint

COVID-19 by Age Groups



COVID-19 Deaths by Age Groups

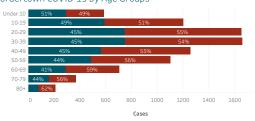


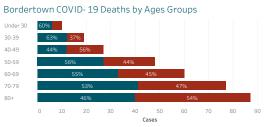
COVID-19 Cases attributed to Variant of Concern (VOC)

Number of samples successfully sequenced 461

Alpha	114
Beta	0
Gamma	4
Delta	9
Epsilon	20
Beta/Gamma	5
Delta/Epsilon	11

Bordertown COVID-19 by Age Groups





Data reflects cases reported of the previous day.

Cases - Meets confirmatory laboratory evidence