

Situation Report #504

Navajo Nation Dikos Ntsaaígíí-19 (COVID-19)



Last Updated: July 26, 2021

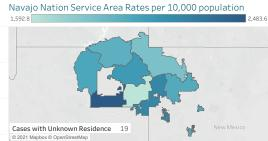
Navajo Nation Residents

Total Confirmed Cases ¹	Total Recovered 4	Total Confirmed Deaths ⁵		
31,305 New Cases from Last Update: 8	29,817	1,372 Death(s) Reported: 0		
Total Tests Completed ²	Total Positive Tests ³	Total Negative Tests		
288,969	39,962	236,470		
	Sorvice Area Confirmed Cases			

Service Area Confirmed Cases

Bordertown	Chinle	Crownpoint	Fort Defiance	Gallup	Kayenta	Shiprock	Tuba City	Winslow	
8,790	5,691	2,995	3,714	4,964	2,779	5,325	3,815	2,003	

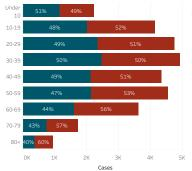
Daily Confirmed Cases on Navajo Nation in All 400 200 7 Day Avg 100 Mar 1, 20 Jun 1, 20 Sep 1, 20 Dec 1, 20 Mar 1, 21



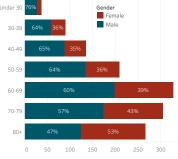
**Map reflects estimates on the total number of cases by population area since March 2020, NOT the number of cases in the past 7 or 14 days as presented in Gating Criteria. This map does not reflect current risk levels.

*Click on service area to display more information. Click outside service area to display Navajo Nation information. Ramah is included with Gallup service area and Alamo, Tohajiilee are included with Crownpoint

COVID-19 by Age Groups






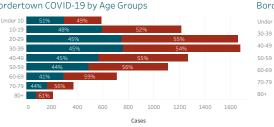


COVID-19 Cases attributed to Variant of Concern (VOC)

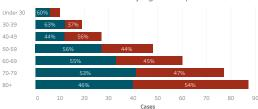
Number of samples successfully sequenced 488



Bordertown COVID-19 by Age Groups



Bordertown COVID- 19 Deaths by Ages Groups



Data reflects cases reported of the previous day.

Cases - Meets confirmatory laboratory evidence