

Situation Report #506

Navajo Nation Dikos Ntsaaígíí-19 (COVID-19)



Last Updated: July 28, 2021

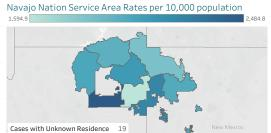
Navajo Nation Residents

Total Confirmed Cases ¹	Total Recovered ⁴	Total Confirmed Deaths ⁵		
31,337 New Cases from Last Update: 14	29,859	1,373 Death(s) Reported: 0		
Total Tests Completed ²	Total Positive Tests ³	Total Negative Tests		
289,930	40,018	237,266		

Service Area Confirmed Cases

Bordertown	Chinle	Crownpoint	Fort Defiance	Gallup	Kayenta	Shiprock	Tuba City	Winslow
8,806	5,699	2,999	3,719	4,965	2,781	5,332	3,819	2,004

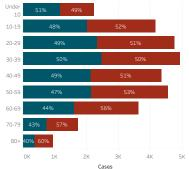
Daily Confirmed Cases on Navajo Nation in All 400 200 7 Day Avg 100 Mar 1, 20 Jun 1, 20 Sep 1, 20 Dec 1, 20



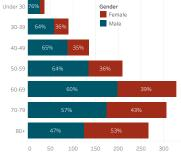
**Map reflects estimates on the total number of cases by population area since March 2020, NOT the number of cases in the past 7 or 14 days as presented in Gating Criteria. This map does not reflect current risk levels.

*Click on service area to display more information. Click outside service area to display Navajo Nation information. Ramah is included with Gallup service area and Alamo, Tohajiilee are included with Crownpoint

COVID-19 by Age Groups



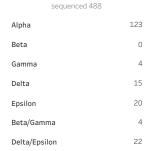


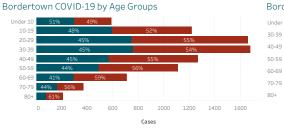


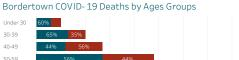
© 2021 Mapbox © OpenStreetMap

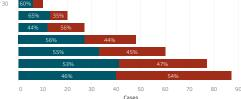
COVID-19 Cases attributed to Variant of Concern (VOC)

Number of samples successfully









Cases - Meets confirmatory laboratory evidence