

### Situation Report #507

## Navajo Nation Dikos Ntsaaígíí-19 (COVID-19)



Last Updated: July 29, 2021

### Navajo Nation Residents

Total Confirmed Cases <sup>1</sup>	Total Recovered <sup>4</sup>	Total Confirmed Deaths <sup>5</sup>
31,351 New Cases from Last Update: 13	29,867	1,374 Death(s) Reported: 1
Total Tests Completed <sup>2</sup>	Total Positive Tests <sup>3</sup>	Total Negative Tests
290,396	40,059	237,654

### Service Area Confirmed Cases

Bordertown	Chinle	Crownpoint	Fort Defiance	Gallup	Kayenta	Shiprock	Tuba City	Winslow	
8,819	5,704	2,999	3,720	4,969	2,782	5,334	3,820	2,004	

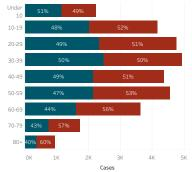
# Daily Confirmed Cases on Navajo Nation in All 400 200 7 Day Avg Mar 1, 20 Jun 1, 20 Sep 1, 20 Dec 1, 20



\*\*Map reflects estimates on the total number of cases by population area since March 2020, NOT the number of cases in the past 7 or 14 days as presented in Gating Criteria. This map does not reflect current risk levels.

\*Click on service area to display more information. Click outside service area to display Navajo Nation information. Ramah is included with Gallup service area and Alamo, Tohajiilee are included with Crownpoint

### COVID-19 by Age Groups

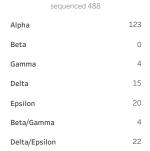


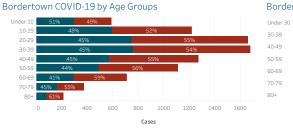


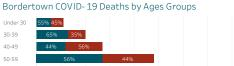


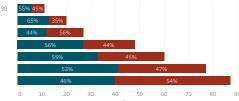
### COVID-19 Cases attributed to Variant of Concern (VOC)

Number of samples successfully









Data reflects cases reported of the previous day.

Cases - Meets confirmatory laboratory evidence