

### Situation Report #508

## Navajo Nation Dikos Ntsaaígíí-19 (COVID-19)



Last Updated: July 30, 2021

### Navajo Nation Residents

Total Confirmed Cases <sup>1</sup>	Total Recovered <sup>4</sup>	Total Confirmed Deaths <sup>5</sup>
31,377 New Cases from Last Update: 26	29,882	1,374 Death(s) Reported: 0
Total Tests Completed <sup>2</sup>	Total Positive Tests <sup>3</sup>	Total Negative Tests
290,438	40,064	237,671

#### Service Area Confirmed Cases

Borderto	wn Chinle	Crownpoir	t Fort Defiance	Gallup	Kayenta	Shiprock	Tuba City	Winslow	
8.834	5.704	3.002	3.723	4.979	2.783	5.338	3.821	2.008	

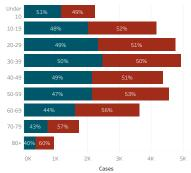
# Daily Confirmed Cases on Navajo Nation in All 400 200 7 Day Avg 100 Mar 1, 20 Jun 1, 20 Sep 1, 20 Dec 1, 20



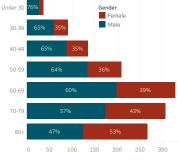
\*\*Map reflects estimates on the total number of cases by population area since March 2020, NOT the number of cases in the past 7 or 14 days as presented in Gating Criteria. This map does not reflect current risk levels.

\*Click on service area to display more information. Click outside service area to display Navajo Nation information. Ramah is included with Gallup service area and Alamo, Tohajiilee are included with Crownpoint

### COVID-19 by Age Groups

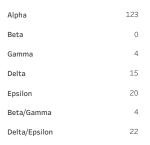




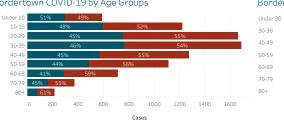


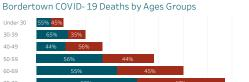
### COVID-19 Cases attributed to Variant of Concern (VOC)

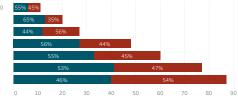
Number of samples successfully sequenced 488



### Bordertown COVID-19 by Age Groups







Cases - Meets confirmatory laboratory evidence