Situation Report #510



Navajo Nation Dikos Ntsaaígíí-19 (COVID-19)

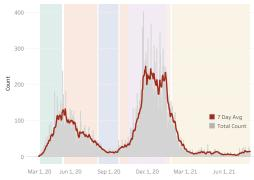
Last Updated: August 2, 2021

Navajo Nation Residents

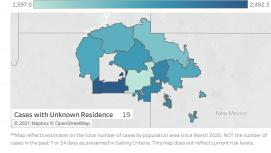
Total Confirmed Cases ¹	Total Recovered ⁴	Total Confirmed Deaths ^₅						
31,421 New Cases from Last Update: 9	29,925	1,377 Death(s) Reported: 0						
Total Tests Completed ²	Total Positive Tests ³	Total Negative Tests						
291,671	40,130	238,890						
Service Area Confirmed Cases								

Bordertown	Chinle	Crownpoint	Fort Defiance	Gallup	Kayenta	Shiprock	Tuba City	Winslow
8,840	5,717	3,010	3,724	4,987	2,790	5,340	3,824	2,010

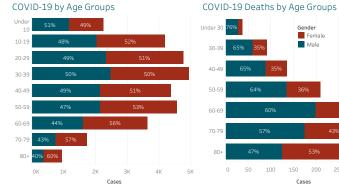




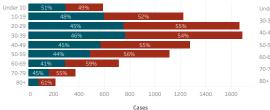


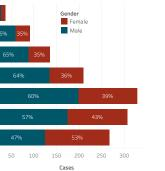


*Click on service area to display more information. Click outside service area to display Navajo Nation information. Ramah is included with Gallup service area and Alamo, Tohajiilee are included with Crownpoint service area.



Bordertown COVID-19 by Age Groups







0

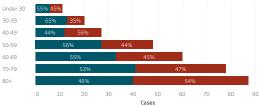
4

4

COVID-19 Cases attributed to



Bordertown COVID- 19 Deaths by Ages Groups



L multiple tests pix of merod same monutous mere test per of merodynames.
Sincludes bordertown
4.The recovery number has been revised to improve estimates on the number of cases who survived the initial COVID-19 illness and are no longer contagious.
Data is updated Monday- Fridagy
5.COVID deaths are those confirmed cases reported to the State of Arizona, New Mexico and Utah who have a death certificate meeting their case definition for a COVID death and notification can take several months. It is in

80-

Data reflects cases reported of the previous day.

Data is reported by the Navajo Epidemiology Center at different times throughout the we Please note the last updated date.

Cases - Meets confirmatory laboratory evidence

Date is based on notification by states.

rm uses a provided by therefore, because the interview of the interview of