Situation Report #519

Last Updated: August 12, 2021



2,028

134

0

7

57

3

36

3,860

Navajo Nation Dikos Ntsaaígíí-19 (COVID-19)

Navajo Nation Residents Total Confirmed Cases¹ Total Recovered Total Confirmed Deaths 31,754 30,078 1,386 39 Death(s) Reported: $\mathbf{0}$ New Cases from Last Update: Total Tests Completed² Total Positive Tests³ Total Negative Tests 244,399 298,185 40,650 Service Area Confirmed Cases Crownpoint Fort Defiance Gallup Tuba City Bordertown Chinle Winslow Kayenta Shiprock

5,046

2,825

Daily Confirmed Cases on Navajo Nation in All

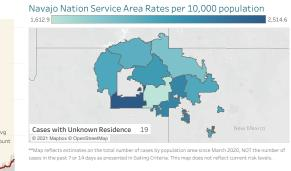
5,779

8,951



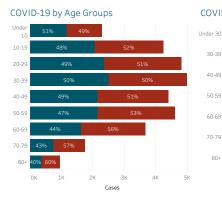
3.047

3,761

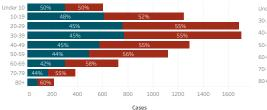


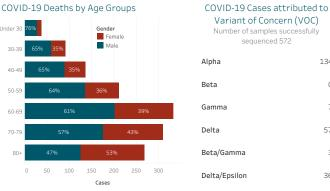
5,389

*Click on service area to display more information. Click outside service area to display Navajo Nation information. Ramah is included with Gallup service area and Alamo, Tohajiilee are included with Crownpoint Sep 1, 20 Dec 1, 20 Mar 1, 21 Jun 1, 21 Sep 1, 21 service area.

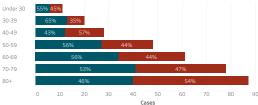


Bordertown COVID-19 by Age Groups





Bordertown COVID- 19 Deaths by Ages Groups



80

2. Moltiple tests per formed on sam 3. Includes bordertown 4. The recovery number has been re Data is updated Monday - Friday 5.COVID deaths are those confirme

Data is reported by the Navajo Epidemiology Center at different times throughout the w Please note the last updated date.

Cases - Meets confirmatory laboratory evidence

Date is based on notification by states.

accuracy and reliability of the data, however, the data is provided "as is" without warranty of any kind. NDOH/NEC disclaims any responsibility as to the quality, accuracy, reliability, timeliness, usefulness or completeness or data or information as provided. Data should not be used as advice or be a substitute for specific advice from a professional. Please be aware that the data may contain errors in collection, analysis and representation and ma