

Situation Report #528

Navajo Nation Dikos Ntsaaígíí-19 (COVID-19)



Last Updated: August 22, 2021

Navajo Nation Residents

Total Confirmed Cases ¹	Total Recovered ⁴	Total Confirmed Deaths ⁵					
32,252 New Cases from Last Update: 33	30,435	1,397 Death(s) Reported: 0					
Total Tests Completed ²	Total Positive Tests ³	Total Negative Tests					
305,587	41,224	250,375					
Sawisa Araa Carfiymad Casas							

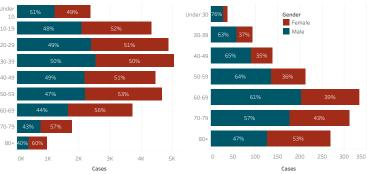
Service Area Confirmed Cases

Bordertown	Chinle	Crownpoint	Fort Defiance	Gallup	Kayenta	Shiprock	Tuba City	Winslow	
9.119	5.877	3.098	3.845	5.130	2.864	5.456	3.907	2.056	

Navajo Nation Service Area Rates per 10,000 population Daily Confirmed Cases on Navajo Nation in All 1,648.9 400 200 Cases with Unknown Residence 19 7 Day Avg 100 © 2021 Mapbox © OpenStreetMap **Map reflects estimates on the total number of cases by population area since March 2020, NOT the number of cases in the past 7 or 14 days as presented in Gating Criteria. This map does not reflect current risk levels. *Click on service area to display more information. Click outside service area to display Navajo Nation information. Ramah is included with Gallup service area and Alamo, Tohajiilee are included with Crownpoint Mar 1, 20 Jun 1, 20 Sep 1, 20 Dec 1, 20 Mar 1, 21 Jun 1, 21 Sep 1, 21 service area.

COVID-19 Deaths by Age Groups

COVID-19 by Age Groups

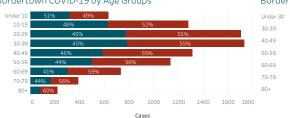


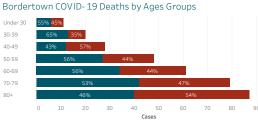
COVID-19 Cases attributed to Variant of Concern (VOC)

Number of samples successfully sequenced 603

Alpha	148
Beta	0
Gamma	7
Delta	59
Beta/Gamma	4
Delta/Epsilon	55

Bordertown COVID-19 by Age Groups





Data reflects cases reported of the previous day.

Cases - Meets confirmatory laboratory evidence